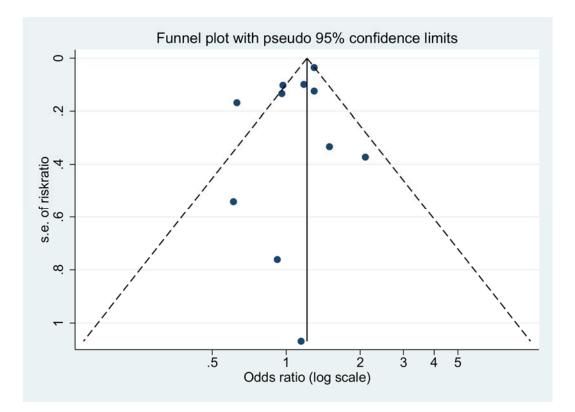
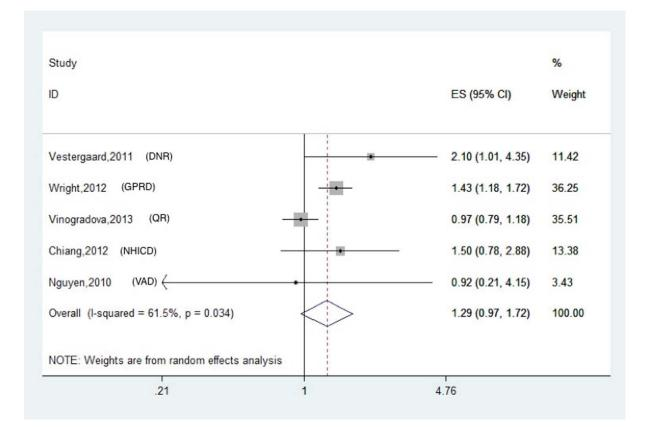
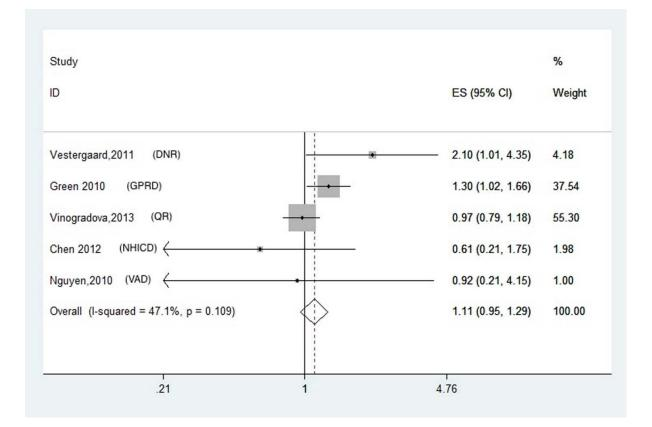
## Supplementary Figure 1: Funnel Plot of the studies examining bisphosphonates and UGI cancer



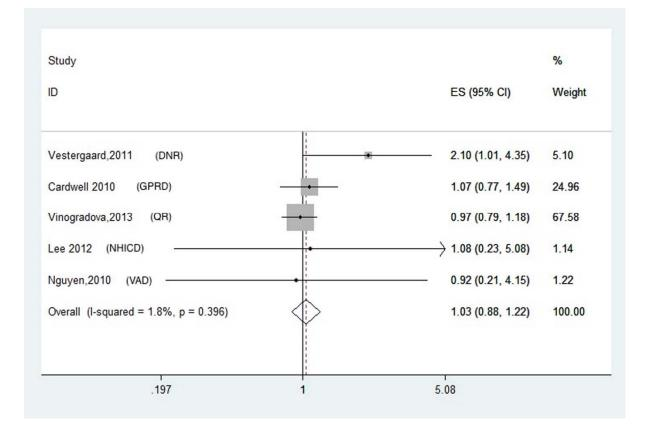
Supplementary Figure 2.1: Meta-analysis of risk of oesophageal cancer with any bisphosphonate – sensitivity analysis (1)



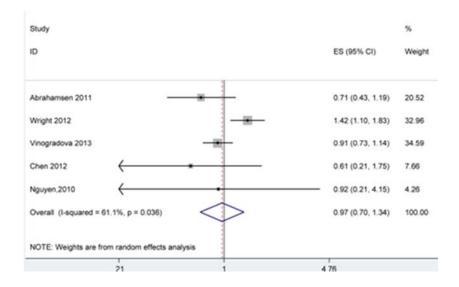
Supplementary Figure 2.2: Meta-analysis of risk of oesophageal cancer with any bisphosphonate – sensitivity analysis (2)



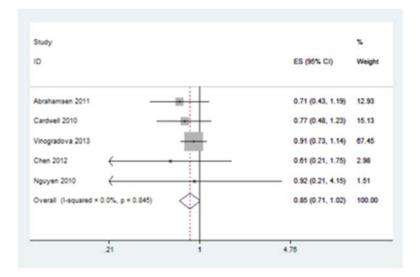
Supplementary Figure 2.3: Meta-analysis of risk of oesophageal cancer with any bisphosphonate – sensitivity analysis (3)



## Supplementary Figure 4.1: Meta-analysis of risk of oesophageal cancer with alendronate – sensitivity analysis (1)

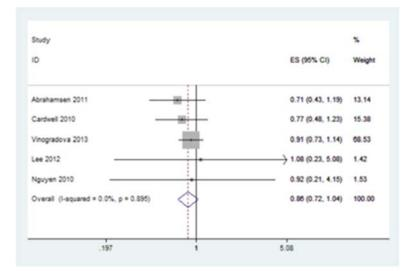


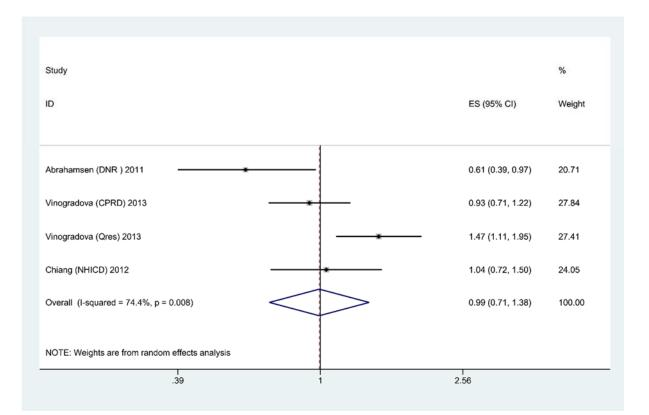
Supplementary Figure 4.2: Meta-analysis of risk of oesophageal cancer with alendronate – sensitivity analysis (2)



Supplementary Figure 4.3: Meta-analysis of risk of oesophageal cancer with

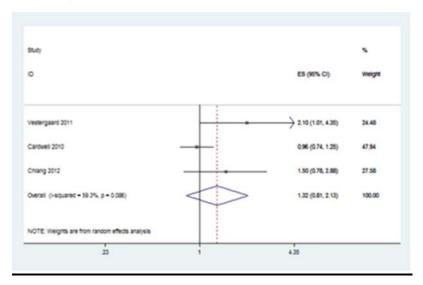






Supplementary Figure 5: Meta-analysis of risk of gastric cancer with alendronate

Supplementary Figure 6: Meta-analysis of cohort studies – UGI cancer and bisphosphonates



Supplementary Figure 7: Meta-analysis of case control studies – UGI cancer and bisphosphonates

