BMJ Open

Study protocol of a prospective observational study on the role of rehabilitation in reintegration of childhood cancer patients with brain tumor or leukemia and their families after the end of acute treatment

Journal:	BMJ Open
Manuscript ID	bmjopen-2016-014505
Article Type:	Protocol
Date Submitted by the Author:	05-Oct-2016
Complete List of Authors:	Peikert, Mona; University Medical Center Hamburg-Eppendorf, Department of Medical Psychology Inhestern, Laura; University Medical Center Hamburg-Eppendorf, Department of Medical Psychology Bergelt, Corinna; University Medical Center Hamburg-Eppendorf, Department of Medical Psychology
Primary Subject Heading :	Oncology
Secondary Subject Heading:	Paediatrics, Health services research
Keywords:	Paediatric oncology < ONCOLOGY, Neurological oncology < ONCOLOGY, Leukaemia < ONCOLOGY, MENTAL HEALTH

SCHOLARONE[™] Manuscripts

BMJ Open

Study protocol of a prospective observational study on the role of rehabilitation in reintegration of childhood cancer patients with brain tumor or leukemia and their families

after the end of acute treatment

Mona L Peikert¹*, Laura Inhestern¹*, Corinna Bergelt¹

¹ Department of Medical Psychology, University Medical Center Hamburg-Eppendorf, Hamburg, Germany

* Joint first authorship. MLP and LI contributed equally to this paper.

Corresponding author:

Mona Leandra Peikert

Department of Medical Psychology

University Medical Center Hamburg-Eppendorf

Martinistraße 52

20246 Hamburg

Germany

E-Mail: m.peikert@uke.de

Tel.: +49 40 7410-56808

Word count (excluding title page, abstract, strengths and limitations of this study, references, declarations): 3741

ABSTRACT

Introduction: For ill children as well as for their parents and siblings childhood cancer poses a major challenge. Little is known about the reintegration into daily life of childhood cancer survivors and their families. The aim of this prospective observational study is to further the understanding of the role of rehabilitation measures in the reintegration process of childhood leukemia or brain tumor survivors and their family members after the end of acute treatment. Methods and analysis: This prospective observational study consists of three study arms: a quantitative study in cooperation with three German paediatric oncological study registries (study arm 1), a quantitative study in cooperation with a rehabilitation clinic which offers a family-oriented paediatric oncological rehabilitation programme (study arm 2) and a qualitative study at 12-month follow-up including families from the study arms 1 and 2 (study arm 3). In study arm 1 children, parents and siblings are surveyed after treatment (baseline), four to six months after baseline measurement and at 12-month follow-up. In study arm 2 data is collected at the beginning and at the end of the rehabilitation measure and at 12-month follow-up. Families are assessed with standardised questionnaires on quality of life, emotional and behavioral symptoms, depression, anxiety, fear of progression, coping and family functioning. Further, self-developed items on rehabilitation aims and reintegration into daily life are used. Where applicable, users and non-users of rehabilitation will be compared regarding the outcome parameters. Longitudinal data will be analysed by means of multivariate analysis strategies. Reference values will be used for comparisons if applicable. Qualitative data will be analysed using thematic analysis.

Ethics and dissemination: This study has been approved by the medical ethics committee of the Medical Chamber of Hamburg. Data will be published in peer-reviewed journals and presented at conferences.

BMJ Open

Keywords: childhood cancer, leukemia, brain tumor, survivor, family-oriented rehabilitation, parents, siblings

Strengths and limitations of this study

- The study includes users and non-users of a family-oriented rehabilitation programme and thus enables the investigation of facilitating factors and barriers for the utilisation of rehabilitation measures as well as its role in long-term reintegration processes.
- The inclusion of childhood cancer survivors, their parents and siblings allows for multiperspective analyses on long-term developments and factors influencing the families' reintegration into daily life after childhood cancer.
- The results of this study may help to identify specific needs for support after the end of acute treatment and to optimise healthcare services that support the families with the re-entry into 'normal' life.
- Due to the mainly questionnaire based study design and thus the required sufficient German language skills a selection bias cannot be ruled out.
- Ethical guidelines and the effort to carry out a nationwide study require a complex recruitment scheme in which a subsequent non-responder analysis can only be conducted for medical data.

INTRODUCTION

Cancer diagnosis in children and adolescents leads to major disruption in their own lives and in the whole family. Depending on diagnosis and treatment, children and adolescents are torn out of their daily life for months. Children and adolescents with cancer suffer from physical changes and display impaired quality of life and well-being compared to their healthy peers.[1, 2] Behavioral changes and difficulties in reintegrating in school can occur in consequence of cancer disease and treatment.[3] Even after the end of acute treatment childhood cancer patients show elevated emotional distress and have an increased risk for developing mental-health problems.[4, 5]

Likewise, parents and siblings of the patient are confronted with major changes and burden in their lives when a child is diagnosed with cancer. In addition to the life-threatening disease, separation of family members due to hospital stays, social isolation or financial difficulties impact families.[6] Parents of childhood cancer patients report posttraumatic stress and low quality of life.[7, 8] They experience fear of progression and are highly emotionally burdened.[9, 10] Healthy siblings often experience the loss of parental attention and have to fulfil new responsibilities and roles within the family.[11] They show emotional reactions such as elevated distress and anxiety levels as well as behavioral problems or difficulties in school.[12]

Due to improved treatment methods the five-year survival rate has increased to approximately 80%.[13] However, childhood cancer patients and their families are at risk for long-term consequences. After the end of acute treatment, patients and their families are discharged from structured treatment plans to a new daily life – a milestone for many families. They want to look forward and try to restore family life to normality as before the disease.[14] While they are relieved surviving the disease, families describe returning to daily life as a difficult time.[15] In particular parents can experience feelings of exhaustion and inner emptiness after a long time of exceptional circumstances requiring them to function and to pull through.[14]

BMJ Open

BMJ Open: first published as 10.1136/bmjopen-2016-014505 on 11 August 2017. Downloaded from http://bmjopen.bmj.com/ on June 11, 2025 at Agence Bibliographique de l Enseignement Superieur (ABES)

Protected by copyright, including for uses related to text and data mining, AI training, and similar technologies

After a long period of absence from school for the children and from working life for the parents, re-entry and reintegration are the next steps after the end of acute treatment.[16] Still, familial conflicts or high emotional burden can impede reintegration.[17]

In the German rehabilitation system two rehabilitation concepts are established to support childhood cancer patients and their families.[18] Family-oriented rehabilitation was developed for childhood cancer patients (\leq 15 years), their parents and healthy siblings.[19] The four-week inpatient rehabilitation programme addresses emotional problems of all family members. During the rehabilitation programme multiprofessional therapeutic teams of physicians, clinical psychologists, social education workers and other professionals offer group or individual therapies and activities as required for all family members.[19] For adolescent cancer patients (>15 years) a rehabilitation in small groups was developed to adapt to the specific developmental needs of adolescents.[20]

So far, only a few studies evaluated family-oriented rehabilitation programmes. Overall a positive impact on quality of life and psychological symptoms in patients, siblings and parents could be found.[21-26] In a recent study a different evaluation approach has been pursued. The authors analysed 422 medical discharge summaries of children and adolescents who participated in a paediatric oncological rehabilitation measure.[27] According to rehabilitation physicians' opinion 86% of the children and adolescents achieved their rehabilitation goals such as the improvement of physical efficiency and the integration in peer group. However, until now there are no longitudinal studies with an adequate reference group and studies focused mainly on aspects like quality of life in the context of family-oriented rehabilitation programmes. Furthermore, in Germany there is no systematic data available on the participation rate in family-oriented paediatric cancer rehabilitation. Expert ratings range from 30-100% (unpublished pilot data). Moreover, little is known about the reintegration of childhood cancer survivors and their families into daily life after the end of acute treatment and the potential role of rehabilitation in the reintegration process. Therefore, the primary aim

of this study is to further the understanding of the process of reintegration of paediatric cancer

survivors and their family members after the end of acute treatment and the role of

rehabilitation measures in this process. The main research questions are:

- 1) Reintegration: which factors do impede or facilitate reintegration?
- 2) Use of rehabilitation: which factors do impede or facilitate use of rehabilitation measures?
- 3) Rehabilitation process: which factors influence activity and participation of families during and after the rehabilitation measure?
- 4) Rehabilitation process: which treatments do patients and families receive during the rehabilitation measure and how are rehabilitation goals, treatments and goal attainment associated?
- 5) Effects of rehabilitation: which are the long-term effects of rehabilitation measures with regard to reintegration and psychosocial outcomes?

METHODS AND ANALYSIS

Design

This is a prospective observational study with a longitudinal design including a baseline measurement and two follow-up measurements. The investigation of factors associated with the use of rehabilitation measures and the role of rehabilitation for the reintegration after the end of acute treatment requires the inclusion of a comparison group of non-users. Therefore, this study aims to include an unselected sample of patients and families at the end of acute treatment in order to include both subsequent users and non-users of rehabilitation.

To answer the research questions, the study will consist of three study arms:

The first study arm is conducted as a quantitative study in cooperation with three German nationwide paediatric oncological study registries in which childhood cancer

BMJ Open

BMJ Open: first published as 10.1136/bmjopen-2016-014505 on 11 August 2017. Downloaded from http://bmjopen.bmj.com/ on June 11, 2025 at Agence Bibliographique de I Enseignement Superieur (ABES) . Protected by copyright, including for uses related to text and data mining, Al training, and similar technologies.

	patients with high and low grade brain tumors as well as leukemia are registered (main
	research focus: participation versus non-participation in rehabilitation).
	- The second study arm is a quantitative study in cooperation with a rehabilitation clinic
	offering family-oriented paediatric cancer rehabilitation (main research focus:
	rehabilitation process).
	- The third study arm is a qualitative interview study including 20-25 families from
	study arms 1 and 2 (main research focus: deeper understanding of the reintegration processes).
1	Measurement time points
	Study arm 1 (study registries):
	Baseline: end of acute treatment
	Follow-up: four to six months after baseline survey
	12-month follow-up: 12 months after first follow-up
	Study arm 2 (rehabilitation clinic):
	Pre: beginning of the rehabilitation measure
	Post: end of the rehabilitation measure
	12-month follow-up: 12 months after the end of the rehabilitation measure
	Study arm 3 (qualitative study):
	Study arm 3 (qualitative study): 12-month follow-up
I	Participants from study arm 1 who attend the rehabilitation measure in the cooperating
	rehabilitation clinic drop out of study arm 1 and subsequently are surveyed in study arm 2.
1	chaomation entire drop out of study and 1 and subsequently are surveyed in study all 2.

BMJ Open: first published as 10.1136/bmjopen-2016-014505 on 11 August 2017. Downloaded from http://bmjopen.bmj.com/ on June 11, 2025 at Agence Bibliographique de l Enseignement Superieur (ABES) .

data mining, AI training, and similar technologies

Protected by copyright, including for uses related to text

Cooperation partners

The recruitment of participants in study arm 1 is carried out in cooperation with the *International HIT-MED Registry* (I-HIT-MED; University Medical Center Hamburg-Eppendorf; ClinicalTrials.gov Identifier: NCT02417324), the study registry of the *SIOP-LGG 2004 study* (SIOP-LGG; Medical Center Augsburg; ClinicalTrials.gov Identifier: NCT00276640) and the *CoALL-study register* (CoALL; University Medical Center Hamburg-Eppendorf; ClinicalTrials.gov Identifier: NCT01228331). The treatment group in study arm 2 is recruited in the Rehabilitation Clinic Bad Oexen.

Inclusion and exclusion criteria

In study arms 1 and 2 children and adolescents and their siblings (\geq 11 years) as well as their parents are surveyed. Parents can be biological or social parents, or other attachment figures.

Inclusion criteria

- Brain tumor or leukemia diagnosis (patients with low grade brain tumors and their families are only included if the patient received radiation or chemotherapy)
- Patients' age under 18 years
- Signed informed consent

Exclusion criteria

- Different diagnosis than brain tumor or leukemia
- Patients' age over 17 years
- Refusal of participation
- Physical and/or mental burden
- Cognitive limitations
- Insufficient language skills

BMJ Open: first published as 10.1136/bmjopen-2016-014505 on 11 August 2017. Downloaded from http://bmjopen.bmj.com/ on June 11, 2025 at Agence Bibliographique de l Enseignement Superieur (ABES) . Protected by copyright, including for uses related to text and data mining, Al training, and similar technologies.

Recruitment and procedure

Study arm 1

The study registries identify patients at the end of acute treatment and inform the clinic where the patient receives treatment. Healthcare providers within the clinics inform the patients and their families about the study, ask them to participate and pass a data set containing an invitation and information letter as well as a consent form to contact the family. After patients or parents send the signed consent and their contact data to the Department of Medical Psychology (University Medical Center Hamburg-Eppendorf), the parents are sent a set of baseline questionnaires and consent forms for participation for all included family members. If the signed informed consent form to contact the families is not sent back within four weeks after contacting the clinic where the patient receives treatment, the study registries remind the healthcare providers in the clinics to contact or remind the families where necessary.

Study arm 2

The rehabilitation clinic identifies patients with brain tumor or leukemia at the beginning of the rehabilitation measure, informs them and their families about the study and asks them to participate. If the families agree to participate and sign the informed consent form, they receive a baseline questionnaire for all family members applicable according the inclusion criteria. At the end of the rehabilitation measure the families receive the second set of questionnaires. After 12 months they receive the final set of questionnaires from the rehabilitation clinic.

If families agree to participate, but have already been recruited into study arm 1, the rehabilitation clinic informs the principal investigator and the family drops out of study arm 1.

 During the quantitative survey period patients from study arm 1 and 2 and their families are informed about the qualitative study. If parents agree to be interviewed about 12-18 months after baseline measurement, they give their informed consent and contact data, where they can be reached via telephone. About 12-18 months after baseline measurement one of the researchers is going to contact them and to conduct the telephone interview.

Outcomes and measurements

Study arms 1 and 2

Quality of Life

Children: Children's health-related quality of life is assessed by a self-assessment version of the KINDL-R and a proxy version for parents.[28] The KINDL-R includes 24 items covering six dimensions of quality of life (physical well-being, psychological well-being, self-esteem, family, friends and school) and six additional items on the dimension illness.[29] Items refer to the past week and can be rated on a five-point Likert scale from (1) never to (5) always. A total score and seven subscale scores can be calculated.

Adults: The Ulm Quality of Life Inventory for Parents (ULQIE) is a 29-item self-report instrument, designed for measuring the quality of life of parents of chronically ill children on five subscales: functioning, satisfaction with family situation, emotional stress, self-fulfillment and general well-being.[30] Parents assess on a five-point Likert scale from (0) never to (4) always their quality of life over the past week. High values indicate a high quality of life.[30] A total score of quality of life in general and five subscale scores can be obtained.

Emotional and behavioral symptoms

Children: The Strengths and Difficulties Questionnaire (SDQ) is a 25-item instrument to assess strengths and difficulties in behavior of children and adolescents on five different

subscales: emotional symptoms, conduct problems, hyperactivity-inattention, peer relationship problems and prosocial behavior.[31] There are two versions: a self-report version for 11- to 16-year olds and a version for parents and teachers of 4- to 16-year olds.[31] Both versions use a three-point Likert scale with (0) not true, (1) somewhat true and (2) certainly true. A total difficulties score as well as five subscale-scores can be calculated. In this study both versions are used to obtain a multiperspective view on the behavior of paediatric cancer patients and their siblings.

Depression

Adults: The nine-item depression module (PHQ-9) of the Patient Health Questionnaire (PHQ) is a self-report depression screening questionnaire.[32] The PHQ-9 is used to classify depression severity in parents. The items reflect depression criteria based on the diagnosis criteria for depression disorders of DSM-IV.[33] Answers can be given in four categories from (0) not at all to (3) nearly every day.[34] The total score can be interpreted as the level of depression severity with cut-off values indicating minimal, mild, moderate, moderately severe and severe depression.[34]

Anxiety

Adults: The Generalized Anxiety Disorder Screener (GAD-7) is a seven-item self-report instrument designed to identify probable cases of generalized anxiety disorder.[35] In this study the GAD-7 is used to classify symptoms of anxiety in parents. On a four-point Likert scale from (0) not at all to (3) nearly every day subjects report how often they have been bothered by seven symptoms of the generalized anxiety disorder, derived from the DSM-IV diagnostic criteria A, B and C.[33, 36] By using cut-off values the subjects total GAD-7 score can be classified in mild, moderate and severe anxiety symptom levels.[35]

Fear of Progression

Adults: To measure fear of progression in parents of paediatric cancer patients, the adaption of the Fear of Progression Questionnaire for the parental perspective (FoP-Q-SF/PR) is used in this study.[37] The questionnaire contains nine items. Each of the items is scored on a five-point Likert scale from (1) never to (5) very often. A total score can be calculated [38] and a recommended cut-off value can be used for interpretation.[37]

Coping

Children: Coping in paediatric cancer patients and their siblings is measured by the Kidcope,[39] which assesses ten different coping strategies: distraction, social withdrawal, wishful thinking, self-criticism, blaming others, problem solving, emotional regulation, cognitive restructuring, social support and resignation. In this study we use the 11-item version for adolescents (13-18.9 years). Children rate the frequency of the coping strategy use on a four-point Likert scale and the efficacy of each particular strategy on a five-point Likert scale.[39]

Adults: Coping in parents is measured by the Coping Health Inventory for Parents (CHIP).[40] The CHIP is used to assess the efficacy of different coping strategies in parents.[40] The 45 items are covering three different coping patterns: family (maintaining family integration, cooperation and an optimistic definition of the situation), support (maintaining social support, self-esteem and psychological stability) and medical (understanding the medical situation through communication with other parents and consultation with the medical staff).[41] Ratings are made on a four-point Likert scale from (0) not helpful to (3) extremely helpful. If parents did not use a certain coping strategy, they can specify if they did not use it or if they could not use it.[40] A total score as well as subscale scores can be calculate. Higher scores indicate more helpful coping strategies.

BMJ Open

Family Functioning

Parents and children assess the global family functioning on the general functioning subscale of the Mc Master Family Assessment Device (FAD-GF).[42] The subscale is composed of 12 items with a four-point Likert scale from (1) strongly agree to (4) strongly disagree including aspects like acceptance in the family and problem solving behavior. Higher total scores indicate lower family functioning.[42]

Additional measures

In addition to the validated scales listed above, we use self-developed items to assess parental burden related to the cancer illness, rehabilitation goals and their attainment, patient satisfaction or participant satisfaction respectively, reintegration and health care use. Received treatments during the rehabilitation measure and recommendations for aftercare are extracted from the medical discharge records in study arm 2. An overview of instruments, assessments and measurement time points (study arm 1 and 2) is displayed in Table 1.

Table 1. Overview of study measures in study arms 1 and 2

Instruments	baseline/ pre	4-6 months/ post	12 months
KINDL-R[28, 29]	X	Х	Х
Strengths and Difficulties Questionnaire	v	\mathbf{v}	Х
(SDQ)[31, 43]	Λ	Λ	Λ
Kidcope[39]	Х	Х	Х
Family Assessment Device (General	Х	\mathbf{v}	Х
Functioning scale; FAD-GF)[42]		Λ	Λ
Self-developed items	Х		
Self-developed items		\mathbf{v}	Х
		Λ	Λ
Self-developed items	Х		
	KINDL-R[28, 29] Strengths and Difficulties Questionnaire (SDQ)[31, 43] Kidcope[39] Family Assessment Device (General Functioning scale; FAD-GF)[42] Self-developed items Self-developed items	InstrumentspreKINDL-R[28, 29]XStrengths and Difficulties Questionnaire (SDQ)[31, 43]XKidcope[39]XFamily Assessment Device (General Functioning scale; FAD-GF)[42]XSelf-developed itemsXSelf-developed itemsX	Instrumentsbaseline/ premonths/ postKINDL-R[28, 29]XXStrengths and Difficulties Questionnaire (SDQ)[31, 43]XXKidcope[39]XXFamily Assessment Device (General Functioning scale; FAD-GF)[42]XXSelf-developed itemsXXSelf-developed itemsXX

BMJ Open: first published as 10.1136/bmjopen-2016-014505 on 11 August 2017. Downloaded from http://bmjopen.bmj.com/ on June 11, 2025 at Agence Bibliographique de I Enseignement Superieur (ABES) . Protected by copyright, including for uses related to text and data mining, Al training, and similar technologies.

			14	T
Medical data	Self-developed items (e.g. parental			
	disease, parental health care use)	Х		
Quality of life	Ulm Quality of Life Inventory for	V	V	V
-	Parents (ULQIE)[30]	Х	Х	Х
Depression	Patient Health Questionnaire (PHQ-	Х	Х	Х
	9)[32, 34]	Λ	Λ	Λ
Anxiety	Generalized Anxiety Disorder Screener	Х	Х	Х
	(GAD-7)[35, 36]			
Fear of progression	FoP-Q-SF/PR[37]	Х	Х	Х
Coping	Coping Health Inventory for Parents	Х	Х	Х
	(CHIP)[40]			
Family functioning	Family Assessment Device (General	Х	Х	Х
	Functioning scale; FAD-GF)[42]			
Parental burden related to	Self-developed items	Х	Х	Х
the cancer illness		37		
Rehabilitation goals ^a	Self-developed items	Х	T 7	
Participant satisfaction ^a	Self-developed items		X	X
Reintegration	Self-developed items		Х	Х
About children (max.				
three children)		37		
Socio-demographic data	Self-developed items	Х		
Medical data	Self-developed items (e.g. diagnosis,	V	V	V
	comorbidity, treatments received, use of	Х	Х	Х
0 1. 01.0	health care services)	V	V	V
Quality of life	KINDL-R[28, 29]	Х	Х	Х
Emotional and behavioral	Strengths and Difficulties Questionnaire	Х	Х	Х
symptoms	(SDQ)[31, 43]			
Reintegration and health	Self-developed items		Х	Х
Medical assessment				
Medical data (diagnosis,	Self-developed items			
treatments etc.) ^b	sen-developed items	Х		
Functional impairments ^c	Self-developed items	X	Х	
Rehabilitation goals ^c	Self-developed items	X	Λ	
Goal attainment ^c	Self-developed items	Λ	Х	
Treatments received	Rehabilitation discharge report		Λ	
during rehabilitation ^a	Renation disenarge report		Х	
-				
Recommendations for	Rehabilitation discharge report			
Recommendations for aftercare ^a	Rehabilitation discharge report		Х	

^b from study registries (study arm 1) or rehabilitation physician (study arm 2)

^c assessed by rehabilitation physician (study arm 2)

6

BMJ Open

Study arm 3

The interviews will be conducted using an interview guideline developed on basis of theoretical background and knowledge from prior studies on similar topics. To test the comprehensibility of the questions a pilot interview will be conducted. The interview guideline will cover the following aspects:

- How did the process of reintegration in school (for children) and working life (for parents) proceed?
- What are the experiences regarding facilitating factors and barriers for reintegration?
- If using rehabilitation: which factors were helpful for reintegration? Which aspects were amiss?
- Which healthcare services did parents and children use after completion of treatment?

Data analyses

Quantitative analyses

The research questions on reintegration, use of rehabilitation and the effects of rehabilitation (research questions 1, 2 and 5) will be analysed based on data from the combined sample from study arms 1 and 2. Where applicable, the sample will be divided into users and non-users of rehabilitation.

The research questions on the rehabilitation process (research questions 3 and 4) are analysed based on data from study arm 2 only.

Baseline scores and follow-up scores are analysed using descriptive analyses and if applicable compared with reference values. Using univariate analyses (t-test, ANOVA) or comparable non-parametric tests, differences between subgroups (e.g. mothers and fathers, ill children and healthy siblings, users and non-users of rehabilitation) will be explored. Correlations will be calculated to explore associations between outcome variables.

BMJ Open: first published as 10.1136/bmjopen-2016-014505 on 11 August 2017. Downloaded from http://bmjopen.bmj.com/ on June 11, 2025 at Agence Bibliographique de l Enseignement Superieur (ABES) . Protected by copyright, including for uses related to text and data mining, Al training, and similar technologies.

The longitudinal nature of this study allows multivariate analysis strategies such as regression analysis and repeated measure analysis of variance to investigate the role of other factors and to examine changes over time.

Qualitative analyses

Qualitative interviews (study arm 3) will be recorded and transcribed verbatim. Transcripts will be analysed using thematic analysis.[44, 45] Main themes discussed in the interviews will be extracted in a first step. These themes will be subcategorised and discussed. A coding guideline with exemplary codes will be developed and presents the basis for a final coding of the entire material. To verify reliability and validity of the process and the final categories two researchers will conduct parts of the coding independently and discuss their results.

Sample size and power

Sample size calculation indicate that a sample of 142 patients is sufficient to detect medium group differences (f=0.25) with a power of 95% at a significance level of p<.05. Considering two measurements medium effects with a power of 85% can be detected with a sample size of 110.

For study arm 1 (study registries) there is an expected patient number of about 224 per year (calculated based on previous annual statistics). Based on an estimated 50% response-rate and a drop-out rate of 30% during follow-up about 118 patients can be included within 18 months of recruitment. However, since the distribution of users and non-users of rehabilitation in study arm 1 is unknown and the study has an observational design with a focus on exploratory analyses, we aim to include as many patients as possible during the recruitment period. For study arm 2 (rehabilitation measure) there is an expected patient number of about 117 per year (calculated based on previous annual statistics). Based on an estimated 50% initial

BMJ Open

BMJ Open: first published as 10.1136/bmjopen-2016-014505 on 11 August 2017. Downloaded from http://bmjopen.bmj.com/ on June 11, 2025 at Agence Bibliographique de l Enseignement Superieur (ABES)

Protected by copyright, including for uses related to text and data mining, Al training, and similar technologies

response-rate and a drop-out rate of 30% in 24 months of recruitment about 82 patients can be included.

ETHICS AND DISSEMINATION

The medical ethics committee of the Medical Chamber of Hamburg reviewed and approved the study protocol (date: May 20, 2016, number: PV5277). Written information are provided to children (\geq 11 years) and parents and they are asked to give their written informed consent prior to data collection. There are two different information and consent forms for children (11-13 years) and adolescents (14-17 years) with age-appropriate formulations. Parents additionally give their informed consent for their children (\geq 11 years). The project is a naturalistic, observational study. There is no additional study-specific intervention besides the rehabilitation measure as a part of routine care within the framework of this study. The results of this project may help to optimise healthcare services that support the families after the end of acute treatment with the re-entry into daily life.

The project duration is 42 months. The study was initiated in March 2016. Within the first four months extensive preparatory work was carried out. The recruitment of participants in study arm 1 started in August 2016 and in study arm 2 in July 2016. Completion of data collection is planned to be in June 2019. Data entry, management and analysis as well as the publication of the findings in peer-reviewed journals and at conferences will take place continuously.

DISCUSSION

To the best of our knowledge, only few prospective, longitudinal studies have examined the situation of families with a child with cancer after the end of acute treatment. So far, there is no study on processes of reintegration of all family members and no research on the role of rehabilitation measures in reintegration into daily life for affected families. The aim of this

BMJ Open: first published as 10.1136/bmjopen-2016-014505 on 11 August 2017. Downloaded from http://bmjopen.bmj.com/ on June 11, 2025 at Agence Bibliographique de l Enseignement Superieur (ABES) .

and data mining, Al training, and similar technologies

Protected by copyright, including for uses related to text

study is to investigate reintegration systematically and to explore factors associated with this process, especially focusing on rehabilitation measures. We aim to assess different trajectories of reintegration and to identify the role of rehabilitation measures for childhood cancer survivors and their families. The assessment of several outcomes from both the child's and the parent's view allows for a comprehensive, multiperspective insight in factors influencing reintegration. This might help to further the understanding of the situation of childhood cancer survivors and their families and to identify specific support needs with regard to reintegration. Therefore, the findings of this study may contribute to optimise healthcare services for families affected with childhood cancer and to develop aftercare programmes and interventions to facilitate the re-entry into 'normal' life of childhood cancer survivors and their families.

DECLARATIONS

Acknowledgements

This study is supported by the 'North Rhine-Westphalia Association for the Fight Against Cancer, Germany' (Arbeitsgemeinschaft für Krebsbekämpfung im Lande Nordrhein-Westfalen, ARGE). The authors acknowledge the teams from the cooperating study registries and the Rehabilitation Clinic Bad Oexen:

- International HIT-MED Registry (I-HIT-MED; University Medical Center Hamburg-Eppendorf; contact person: Prof. Dr. Stefan Rutkowski)
- SIOP-LGG 2004 study (SIOP-LGG; Medical Center Augsburg; contact person: Dr. Astrid K. Gnekow)
- *CoALL-study registry* (CoALL; University Medical Center Hamburg-Eppendorf; contact persons: Prof. Dr. Martin Horstmann, PD Dr. Gabriele Escherich)
- Rehabilitation Clinic Bad Oexen (contact persons: Konstantin Krauth, Dr. Thomas Schulte).

BMJ Open

Competing interests

The authors declare that they have no financial and non-financial competing interests.

Funding

The study is funded after peer review by the 'North Rhine-Westphalia Association for the Fight Against Cancer, Germany' (Arbeitsgemeinschaft für Krebsbekämpfung im Lande Nordrhein-Westfalen, ARGE). The ARGE is not involved in the study design, the collection, analysis and interpretation of data and in writing the manuscript.

Authors' contributions

CB is the principal investigator of the study. CB and LI developed the study concept. LI, MLP and CB developed all study materials. MLP and LI wrote the first draft of the study protocol. CB revised the first draft. MLP, LI and CB have revised the subsequent drafts critically for important intellectual content and approved the final manuscript. MLP, LI and CB agree to be accountable for all aspects of the work.

Data sharing statement

As this manuscript describes a study protocol, we cannot share any data yet.

Abbrevations

ARGE: 'North Rhine-Westphalia Association for the Fight Against Cancer, Germany' (Arbeitsgemeinschaft für Krebsbekämpfung im Lande Nordrhein-Westfalen)

- CHIP: Coping Health Inventory for Parents
- CoALL: CoALL-study registry
- FAD-GF: Family Assessment Device (General Functioning scale)

BMJ Open: first published as 10.1136/bmjopen-2016-014505 on 11 August 2017. Downloaded from http://bmjopen.bmj.com/ on June 11, 2025 at Agence Bibliographique de l Enseignement Superieur (ABES) .

Protected by copyright, including for uses related to text and data mining, Al training, and similar technologies

GAD-7: Generalized Anxiety Disorder Screener
I-HIT-MED: International HIT-MED Registry
PHQ-9: Patient Health Questionnaire
SDQ: Strengths and Difficulties Questionnaire
SIOP-LGG: SIOP-LGG 2004 study

ULQIE: Ulm Quality of Life Inventory for Parents

REFERENCES

1 Engelen V, Koopman HM, Detmar SB, et al. Health-related quality of life after completion of successful treatment for childhood cancer. *Pediatr Blood Cancer* 2011;56(4):646-53 doi: 10.1002/pbc.22795 [Published Online First: 22 December 2010].

2 Reinfjell T, Lofstad GE, Nordahl HM, et al. Children in remission from acute lymphoblastic leukaemia: mental health, psychosocial adjustment and parental functioning. *Eur J Cancer Care* 2009;18(4):364-70 doi: 10.1111/j.1365-2354.2008.00954.x [Published Online First: 31 March 2009].

3 Barrera M, Atenafu E. Cognitive, educational, psychosocial adjustment and quality of life of children who survive hematopoietic SCT and their siblings. *Bone Marrow Transplant* 2008;42(1):15-21 doi: 10.1038/bmt.2008.84 [Published Online First: 31 March 2008].

4 Wenninger K, Helmes A, Bengel J, et al. Coping in long-term survivors of childhood cancer: relations to psychological distress. *Psychooncology* 2013;22(4):854-61 doi: 10.1002/pon.3073 [Published Online First: 28 March 2012].

5 Schrag NM, McKeown RE, Jackson KL, et al. Stress-related mental disorders in childhood cancer survivors. *Pediatr Blood Cancer* 2008;50(1):98-103 doi: 10.1002/pbc.21285 [Published Online First: 3 July 2007].

 6 McCaffrey CN. Major stressors and their effects on the well-being of children with cancer. *J Pediatr Nurs* 2006;21(1):59-66 doi: 10.1016/j.pedn.2005.07.003 [Published Online First: 20 January 2006].

7 Kazak AE, Alderfer M, Rourke MT, et al. Posttraumatic stress disorder (PTSD) and posttraumatic stress symptoms (PTSS) in families of adolescent childhood cancer survivors. *J Pediatr Psychol* 2004;29(3):211-19 doi: 10.1093/jpepsy/jsh022.

8 Litzelman K, Catrine K, Gangnon R, et al. Quality of life among parents of children with cancer or brain tumors: the impact of child characteristics and parental psychosocial factors. *Qual Life Res* 2011;20(8):1261-69 doi: 10.1007/s11136-011-9854-2 [Published Online First: 02 February 2011].

9 Kerr LM, Harrison MB, Medves J, et al. Understanding the supportive care needs of parents of children with cancer: an approach to local needs assessment. *J Pediatr Oncol Nurs* 2007;24(5):279-93 doi: 10.1177/1043454207304907.

10 Rodriguez EM, Dunn MJ, Zuckerman T, et al. Cancer-related sources of stress for children with cancer and their parents. *J Pediatr Psychol* 2012;37(2):185-97 doi: 10.1093/jpepsy/jsr054 [Published Online First: 13 August 2011].

11 Alderfer MA, Long KA, Lown EA, et al. Psychosocial adjustment of siblings of children with cancer: a systematic review. *Psychooncology* 2010;19(8):789-805 doi: 10.1002/pon.1638 [Published Online First: 27 October 2009].

12 Houtzager BA, Grootenhuis MA, Last BF. Adjustment of siblings to childhood cancer: a literature review. *Support Care Cancer* 1999;7(5):302-20 doi: 10.1007/s005200050268.

13 Kaatsch P, Spix C, Hentschel S, et al. Krebs in Deutschland 2009/2010. 9th ed. Berlin: Robert Koch-Institut 2013.

14 McKenzie SE, Curle C. 'The end of treatment is not the end': parents' experiences of their child's transition from treatment for childhood cancer. *Psychooncology* 2012;21(6):647-54 doi: 10.1002/pon.1953 [Published Online First: 10 March 2011].

BMJ Open: first published as 10.1136/bmjopen-2016-014505 on 11 August 2017. Downloaded from http://bmjopen.bmj.com/ on June 11, 2025 at Agence Bibliographique de l Enseignement Superieur (ABES) .

Protected by copyright, including for uses related to text and data mining, Al training, and similar technologies

15 Labay LE, Mayans S, Harris MB. Integrating the child into home and community following the completion of cancer treatment. *J Pediatr Oncol Nurs* 2004;21(3):165-69 doi: 10.1177/1043454204264396.

16 Hovén E, von Essen L, Norberg AL. A longitudinal assessment of work situation, sick leave, and household income of mothers and fathers of children with cancer in Sweden. *Acta Oncol* 2013;52(6):1076-85 doi: 10.3109/0284186X.2012.760846 [Published Online First: 23 Jan 2013].

17 Ach E, Gerhardt CA, Barrera M, et al. Family factors associated with academic achievement deficits in pediatric brain tumor survivors. *Psychooncology* 2013;22(8):1731-37 doi: 10.1002/pon.3202 [Published Online First: 12 October 2012].

18 Bauer CP, Petermann F. DGRW-Update: Rehabilitation bei Kindern und Jugendlichen [DGRW-Update: medical rehabilitation with children and adolescents]. *Rehabilitation* 2010;49(4):217-23 doi: 10.1055/s-0030-1261904 [Published Online First: 30 July 2010].

19 Arbeitsgemeinschaft Familienorientierte Rehabilitation (AGFOR). Positionspapier zur familienorientierten Rehabilitation bei krebskranken Kindern. 2001.
http://www.kinderkrebsinfo.de/sites/kinderkrebsinfo/content/e2260/e5902/e5921/e5925/POSI
TP~2 ger.pdf [accessed January 2014].

20 Arbeitsgemeinschaft der Wissenschaftlichen Medizinischen Fachgesellschaften (AWMF).RehabilitationinderpädiatrischenOnkologie.2008.http://www.awmf.org/uploads/txszleitlinien/070-

007_S1_Rehabilitation_in_der_paediatrischen_Onkologie_02-2008_02-2013.pdf [accessed March 2014].

21 Besier T, Holling H, Schlack R, et al. Impact of a family-oriented rehabilitation programme on behavioural and emotional problems in healthy siblings of chronically ill children. *Child Care Health Dev* 2010;36(5):686-95 doi: 10.1111/j.1365-2214.2010.01085.x [Published Online First: 25 March 2010].

BMJ Open

22 Häberle H, Schwarz R, Mathes L. Familienorientierte Betreuung bei krebskranken Kindern und Jugendlichen [Family orientated interventions of children and adolescents with cancer disease]. *Prax Kinderpsychol Kinderpsychiatr* 1997;46(6):405-19.

23 West CA, Besier T, Borth-Bruhns T, et al. Effectiveness of a family-oriented rehabilitation program on the quality of life of parents of chronically ill children. *Klin Padiatr* 2009;221(4):241-46 doi: 10.1055/s-0029-1216364 [Published Online First: 23 July 2009].

24 van Buiren M, Häberle H, Mathes L, et al. Rehabilitation von Familien krebskranker Kinder und Jugendlicher – Psychosozialer Langzeitverlauf [Rehabilitation of families of childhood cancer patients – long-term psychosocial follow-up]. *Klin Padiatr* 1998;210(4):304-09 doi: 10.1055/s-2008-1043897.

25 Goldbeck L, Holling I, Schlack R, et al. The impact of an inpatient family-oriented rehabilitation program on parent-reported psychological symptoms of chronically ill children. *Klin Padiatr* 2011;223(2):79-84 doi: 10.1055/s-0030-1262831 [Published Online First: 9 September 2010].

26 Inhestern L, Beierlein V, Krauth KA, et al. Belastungen bei Eltern krebskranker Kinder in der familienorientierten Rehabilitation. *Prax Kinderpsychol Kinderpsychiatr* in press.

27 Inhestern L, Beierlein V, Krauth KA, et al. Belastungen und Reha-Ziele von Familien in der pädiatrisch-onkologischen Rehabilitation. *Prax Kinderpsychol Kinderpsychiatr* in press.

28 Ravens-Sieberer U, Bullinger M. Der Kindl-R Fragebogen zur Erfassung der gesundheitsbezogenen Lebensqualität bei Kindern und Jugendlichen – Revidierte Form. In: Schumacher J, Klaiberg A, Brähler E, eds. Diagnostische Verfahren zu Lebensqualität und Wohlbefinden. 1st ed. Göttingen: Hogrefe 2003:184-88.

29 Ellert U, Ravens-Sieberer U, Erhart M, et al. Determinants of agreement between selfreported and parent-assessed quality of life for children in Germany – results of the German Health Interview and Examination Survey for Children and Adolescents (KiGGS). *Health Qual Life Outcomes* 2011;9:102 doi: 10.1186/1477-7525-9-102.

BMJ Open: first published as 10.1136/bmjopen-2016-014505 on 11 August 2017. Downloaded from http://bmjopen.bmj.com/ on June 11, 2025 at Agence Bibliographique de l Enseignement Superieur (ABES) .

Protected by copyright, including for uses related to text and data mining, Al training, and similar technologies

30 Goldbeck L, Storck M. Das Ulmer Lebensqualitäts-Inventar für Eltern chronisch kranker Kinder (ULQIE) [ULQIE: a quality-of-life inventory for parents of chronically ill children]. *Z Klin Psychol Psychother* 2002;31(1):31-39 doi: 10.1026/0084-5345.31.1.31 [Published Online First: 1 Januar 2002].

31 Klasen H, Woerner W, Rothenberger A, et al. Die deutsche Fassung des Strengths and Difficulties Questionnaire (SDQ-Deu) – Übersicht und Bewertung erster Validierungs- und Normierungsbefunde [German version of the Strength and Difficulties Questionnaire (SDQ-German) – overview and evaluation of initial validation and normative results]. *Prax Kinderpsychol Kinderpsychiatr* 2003;52(7):491-502.

32 Löwe B, Kroenke K, Herzog W, et al. Measuring depression outcome with a brief selfreport instrument: sensitivity to change of the Patient Health Questionnaire (PHQ-9). *J Affect Disord* 2004;81(1):61-66 doi: 10.1016/S0165-0327(03)00198-8 [Published Online First: 26 September 2003].

33 American Psychiatric Association. Diagnostic and Statistical Manual of Mental Disorders: DSM-IV-TR. 4th ed. Washington, DC: American Psychiatric Association 2000.

34 Kroenke K, Spitzer RL, Williams JB. The PHQ-9: validity of a brief depression severity measure. *J Gen Intern Med* 2001;16(9):606-13 doi: 10.1046/j.1525-1497.2001.016009606.x.

35 Spitzer RL, Kroenke K, Williams JB, et al. A brief measure for assessing generalized anxiety disorder: the GAD-7. *Arch Intern Med* 2006;166(10):1092-97 doi: 10.1001/archinte.166.10.1092.

36 Löwe B, Decker O, Müller S, et al. Validation and standardization of the Generalized Anxiety Disorder Screener (GAD-7) in the general population. *Med Care* 2008;46(3):266-74 doi: 10.1097/MLR.0b013e318160d093.

37 Schepper F, Abel K, Herschbach P, et al. Progredienzangst bei Eltern krebskranker Kinder: Adaptation eines Fragebogens und Korrelate [Fear of progression in parents of children with

BMJ Open: first published as 10.1136/bmjopen-2016-014505 on 11 August 2017. Downloaded from http://bmjopen.bmj.com/ on June 11, 2025 at Agence Bibliographique de l Enseignement Superieur (ABES).

Protected by copyright, including for uses related to text and data mining, Al training, and similar technologies

cancer: adaptation of the Fear of Progression Questionnaire and correlates]. *Klin Padiatr* 2015;227(3):151-56 doi: 10.1055/s-0035-1545352 [Published Online First: 26 March 2015]. 38 Mehnert A, Herschbach P, Berg P, et al. Progredienzangst bei Brustkrebspatientinnen – Validierung der Kurzform des Progredienzangstfragebogens PA-F-KF [Fear of progression in breast cancer patients – validation of the short form of the Fear of Progression Questionnaire (FoP-Q-SF)]. *Z Psychosom Med Psychother* 2006;52(3):274-88 doi: 10.13109/zptm.2006.52.3.274.

39 Rathner G, Zangerle M. Copingstrategien bei Kindern und Jugendlichen mit Diabetes mellitus: Die deutschsprachige Version des KIDCOPE [Coping strategies of children and adolescents with diabetes mellitus: the German language version of KIDCOPE]. *Z Klin Psychol Psychiatr Psychother* 1996;44(1):49-74.

40 McCubbin HI, McCubbin MA, Cauble AE, et al. Fragebogen zur elterlichen krankheitsbewältigung: Coping Health Inventory for Parents (CHIP) – Deutsche Version [Coping Health Inventory for Parents (CHIP) – German version]. *Kindh Entwickl* 2001;10(1):28-35 doi: 10.1026//0942-5403.10.1.28 [Published Online First: 1 September 2006].

41 McCubbin HI, McCubbin MA, Patterson JM, et al. CHIP. Coping Health Inventory for Parents: an assessment of parental coping patterns in the care of the chronically ill child. *J Marriage Fam* 1983;45(2):359-70 doi: 10.2307/351514.

42 Epstein NB, Baldwin LM, Bishop DS. The McMaster Family Assessment Device. J Marital Fam Ther 1983;9(2):171-80 doi: 10.1111/j.1752-0606.1983.tb01497.x.

43 Woerner W, Becker A, Friedrich C, et al. Normierung und Evaluation der deutschen Elternversion des Strengths and Difficulties Questionnaire (SDQ): Ergebnisse einer repräsentativen Felderhebung [Normative data and evaluation of the German parent-rated Strengths and Difficulties Questionnaire (SDQ): results of a representative field study]. *Z Kinder Jugendpsychiatr Psychother* 2002;30(2):105-12 doi: 10.1024//1422-4917.30.2.105.

BMJ Open: first published as 10.1136/bmjopen-2016-014505 on 11 August 2017. Downloaded from http://bmjopen.bmj.com/ on June 11, 2025 at Agence Bibliographique de l Enseignement Superieur (ABES) .

Protected by copyright, including for uses related to text and data mining, Al training, and similar technologies

44 Mayring P. Qualitative Inhaltsanalyse: Grundlagen und Techniken [Qualitative content analysis: basics and techniques]. 10th ed. Weinheim Basel: Beltz Verlag 2008.

45 Braun V, Clarke V. Using thematic analysis in psychology. *Qual Res Psychol* 2006;3(2):77-101 doi: 10.1191/1478088706qp063oa [Published Online First: 21 July 2008].

BMJ Open

The role of rehabilitation measures in reintegration of children with brain tumour or leukaemia and their families after completion of cancer treatment - A study protocol

Journal:	BMJ Open
Manuscript ID	bmjopen-2016-014505.R1
Article Type:	Protocol
Date Submitted by the Author:	21-Apr-2017
Complete List of Authors:	Peikert, Mona; University Medical Center Hamburg-Eppendorf, Department of Medical Psychology Inhestern, Laura; University Medical Center Hamburg-Eppendorf, Department of Medical Psychology Bergelt, Corinna; University Medical Center Hamburg-Eppendorf, Department of Medical Psychology
Primary Subject Heading :	Oncology
Secondary Subject Heading:	Paediatrics, Health services research
Keywords:	Paediatric oncology < ONCOLOGY, Neurological oncology < ONCOLOGY, Leukaemia < ONCOLOGY, MENTAL HEALTH
	1

SCHOLARONE" Manuscripts

BMJ Open

The role of rehabilitation measures in reintegration of children with brain tumour or leukaemia and their families after completion of cancer treatment - A study protocol

Mona L Peikert¹*, Laura Inhestern¹*, Corinna Bergelt¹

¹ Department of Medical Psychology, University Medical Center Hamburg-Eppendorf, Hamburg, Germany

* Joint first authorship. MLP and LI contributed equally to this paper.

Corresponding author:

Mona Leandra Peikert

Department of Medical Psychology

University Medical Center Hamburg-Eppendorf

Martinistraße 52

20246 Hamburg

Germany

E-Mail: m.peikert@uke.de

Tel.: +49 40 7410-56808

Word count (excluding title page, abstract, strengths and limitations of this study, references, declarations): 4312

ABSTRACT

Introduction: For ill children as well as for their parents and siblings childhood cancer poses a major challenge. Little is known about the reintegration into daily life of childhood cancer survivors and their families. The aim of this prospective observational study is to further the understanding of the role of rehabilitation measures in the reintegration process of childhood leukaemia or brain tumour survivors and their family members after the end of cancer treatment.

Methods and analysis: This prospective observational study consists of three study arms: a quantitative study in cooperation with three German paediatric oncological study registries (study arm 1), a quantitative study in cooperation with a rehabilitation clinic which offers a family-oriented paediatric oncological rehabilitation programme (study arm 2) and a qualitative study at 12-month follow-up including families from the study arms 1 and 2 (study arm 3). In study arm 1 children, parents and siblings are surveyed after treatment (baseline), four to six months after baseline measurement and at 12-month follow-up. In study arm 2 data is collected at the beginning and at the end of the rehabilitation measure and at 12-month follow-up. Families are assessed with standardised questionnaires on quality of life, emotional and behavioral symptoms, depression, anxiety, fear of progression, coping and family functioning. Further, self-developed items on rehabilitation aims and reintegration into daily life are used. Where applicable, users and non-users of rehabilitation measures will be compared regarding the outcome parameters. Longitudinal data will be analysed by means of multivariate analysis strategies. Reference values will be used for comparisons if applicable. Qualitative data will be analysed using thematic analysis.

Ethics and dissemination: This study has been approved by the medical ethics committee of the Medical Chamber of Hamburg. Data will be published in peer-reviewed journals and presented at conferences.

BMJ Open

Keywords: childhood cancer, leukaemia, brain tumour, survivor, family-oriented rehabilitation, parents, siblings

Strengths and limitations of this study

- The study includes users and non-users of a family-oriented rehabilitation programme and thus enables the investigation of facilitating factors and barriers for the utilisation of rehabilitation measures as well as its role in long-term reintegration processes.
- The inclusion of childhood cancer survivors, their parents and siblings allows for multiperspective analyses on long-term developments and factors influencing the families' reintegration into daily life after childhood cancer.
- The results of this study may help to identify specific needs for support after the end of cancer treatment and to optimise healthcare services that support the families with the re-entry into 'normal' life.
- Due to the mainly questionnaire based study design and thus the required sufficient German language skills a selection bias cannot be ruled out.
- Ethical guidelines and the effort to carry out a nationwide study require a complex recruitment scheme in which a subsequent non-responder analysis can only be conducted for medical data.

INTRODUCTION

Cancer diagnosis in children and adolescents leads to major disruption in their own lives and in the whole family. Depending on diagnosis and treatment, children and adolescents are torn out of their daily life such as family and social life as well as school for months or even for years. Children and adolescents with cancer suffer from physical changes and display impaired quality of life and well-being compared to their healthy peers.[1-3] Behavioral changes and difficulties in reintegrating in school can occur in consequence of cancer disease and treatment.[4] Even after the end of cancer treatment childhood cancer patients show elevated emotional distress and have an increased risk for developing mental-health problems.[5, 6]

Likewise, parents and siblings of the patient are confronted with major changes and burden in their lives when a child is diagnosed with cancer.[7, 8] In addition to the life-threatening disease, separation of family members due to hospital stays, social isolation or financial difficulties impact families.[9] Parents of childhood cancer patients report posttraumatic stress and low quality of life.[10, 11] They experience fear of progression and are highly emotionally burdened.[12, 13] Healthy siblings often experience the loss of parental attention and have to fulfil new responsibilities and roles within the family.[14] They show emotional reactions such as elevated distress and anxiety levels as well as behavioral problems or difficulties in school.[15]

The most frequent cancer diagnoses in children under the age of 18 years in Germany are leukaemia and brain tumours.[16] Due to improved treatment methods the five-year survival rate in Germany has increased to approximately 80% for childhood cancer patients under the age of 15 years.[16] However, childhood cancer patients and their families are at risk for long-term consequences. In this study, the end of cancer treatment is defined as the end of intensive cancer treatments such as chemotherapy, radiation, surgery and stem cell transplantation or bone marrow transplantation. After the end of cancer treatment, patients

BMJ Open

BMJ Open: first published as 10.1136/bmjopen-2016-014505 on 11 August 2017. Downloaded from http://bmjopen.bmj.com/ on June 11, 2025 at Agence Bibliographique de l Enseignement Superieur (ABES) . Protected by copyright, including for uses related to text and data mining, Al training, and similar technologies.

and their families are discharged from structured treatment plans to a new daily life – a milestone for many families. They want to look forward and try to restore family life to normality as before the disease.[17] While they are relieved surviving the disease, families describe returning to daily life as a difficult time.[18] In particular parents can experience feelings of exhaustion and inner emptiness after a long time of exceptional circumstances requiring them to function and to pull through.[17] After a long period of absence from school for the children and from working life for the parents, re-entry and reintegration are the next steps after the end of cancer treatment.[19, 20] Still, familial conflicts can impede scholastic reintegration.[21]

In the German rehabilitation system two rehabilitation concepts are established to support childhood cancer patients and their families after the inpatient cancer treatment.[22, 23] Family-oriented rehabilitation was developed for childhood cancer patients (\leq 15 years), their parents and healthy siblings.[22] The four-week inpatient rehabilitation programme addresses emotional problems of all family members. During the rehabilitation programme multiprofessional therapeutic teams of physicians, clinical psychologists, social education workers and other professionals offer group or individual therapies and activities as required for all family members.[22] For adolescent cancer patients (>15 years) a rehabilitation programme in small groups was developed to adapt to the specific developmental needs of adolescents (e.g. support with development of autonomy).[22] In this rehabilitation programme adolescents are not accompanied by their family members.

So far, only a few studies evaluated family-oriented rehabilitation programmes. Overall a positive impact on quality of life and psychological symptoms in patients, siblings and parents could be found.[3, 24-28] In a recent study a different evaluation approach has been pursued. The authors analysed 422 medical discharge summaries of children and adolescents who participated in a paediatric oncological rehabilitation measure.[29] According to rehabilitation physicians' opinion 86% of the children and adolescents achieved their rehabilitation goals

such as the improvement of physical efficiency and the integration in peer group. However, until now there are no longitudinal studies with an adequate reference group and previous studies focused primarily on aspects like quality of life.[24, 26, 28] Thereby, parental fear of progression or family functioning have not been investigated in the context of family-oriented rehabilitation programmes. Furthermore, in Germany there is no systematic data available on the participation rate in family-oriented paediatric cancer rehabilitation programmes. Expert ratings range from 30-100% (unpublished pilot data). Moreover, little is known about the reintegration of childhood cancer survivors and their families into daily life after the end of cancer treatment and the potential role of rehabilitation measures in the reintegration process. Therefore, the primary aim of this study is to further the understanding of the process of reintegration of paediatric cancer survivors and their family members after the end of cancer treatment and the role of rehabilitation measures in this process.

The main research questions are:

- 1) Reintegration: which factors impede or facilitate reintegration?
- 2) Use of rehabilitation measures: which factors impede or facilitate use of rehabilitation measures?
- 3) Rehabilitation process: which factors influence activity and participation of families during and after the rehabilitation measure?
- 4) Rehabilitation process: which treatments do patients and families receive during the rehabilitation measure and how are rehabilitation goals, treatments and goal attainment associated?
- 5) Effects of rehabilitation measures: which are the long-term effects of rehabilitation measures with regard to reintegration and psychosocial outcomes?

METHODS AND ANALYSIS

Design

This is a prospective observational study with a longitudinal design including a baseline measurement and two follow-up measurements. The investigation of factors associated with the use of rehabilitation measures and the role of rehabilitation measures for the reintegration after the end of cancer treatment requires the inclusion of a comparison group of non-users. Therefore, this study aims to include an unselected sample of patients and families at the end of cancer treatment in order to include both subsequent users and non-users of rehabilitation measures.

To answer the research questions, the study will consist of three study arms:

- The first study arm is conducted as a quantitative study in cooperation with three German nationwide paediatric oncological study registries in which childhood cancer patients with high and low grade brain tumours as well as leukaemia are registered (main research focus: participation versus non-participation in rehabilitation measures).
- The second study arm is a quantitative study in cooperation with a rehabilitation clinic offering a family-oriented paediatric cancer rehabilitation programme (main research focus: rehabilitation process).
- The third study arm is a qualitative interview study including 20-25 families from study arms 1 and 2 (main research focus: deeper understanding of the reintegration processes).

Measurement time points

Study arm 1 (study registries):

Baseline: end of cancer treatment

Follow-up: four to six months after baseline survey

Page 8 of 30

12-month follow-up: 12 months after first follow-up

Study arm 2 (rehabilitation clinic):

 Pre: beginning of the rehabilitation measure

Post: end of the rehabilitation measure

12-month follow-up: 12 months after the end of the rehabilitation measure

Study arm 3 (qualitative study):

12-month follow-up

The different measurement time points in study arm 1 and 2 have been chosen for two reasons. First, the timing of the entry into a rehabilitation measure depends on the families and their specific situation. Consequently, we cannot survey families after the end of cancer treatment in study arm 2. Second, the follow-up measurement in study arm 1 is temporally delayed in comparison to the post measurement in study arm 2 because we want to give the families the chance to use a rehabilitation measure between the first two measurement time points in order to receive matching times of measurements for the last two measurements in both study arms.

Participants from study arm 1 who attend the rehabilitation measure in the cooperating rehabilitation clinic drop out of study arm 1 and subsequently are surveyed in study arm 2. An overview of the recruitment and procedure in the study arms 1 and 2 is displayed in figure 1.

Cooperation partners

The recruitment of participants in study arm 1 is carried out in cooperation with the *International HIT-MED Registry* (I-HIT-MED; University Medical Center Hamburg-Eppendorf; ClinicalTrials.gov Identifier: NCT02417324), the study registry of the *SIOP-LGG 2004 study* (SIOP-LGG; Medical Center Augsburg; ClinicalTrials.gov Identifier: NCT00276640) and the *CoALL-study register* (CoALL; University Medical Center Hamburg-

BMJ Open

Eppendorf; ClinicalTrials.gov Identifier: NCT01228331). The treatment group in study arm 2 is recruited in the Rehabilitation Clinic Bad Oexen.

Inclusion and exclusion criteria

In study arms 1 and 2 children and adolescents (≥ 11 years) and their siblings (≥ 11 years) as well as their parents are surveyed. Parents can be biological or social parents, or other attachment figures. In study arm 1 inclusion and exclusion criteria will be assessed by the study registries (age, diagnosis) and the healthcare providers in the clinics. The rehabilitation physicians will assess inclusion and exclusion criteria at the beginning of the rehabilitation measure in study arm 2.

Inclusion criteria

- Brain tumour or leukaemia diagnosis (patients with low grade brain tumours and their families are only included if the patient received radiation or chemotherapy)
- Patients' age under 18 years
- Signed informed consent

Exclusion criteria

- ukaemia Different diagnosis than brain tumour or leukaemia
- Patients' age over 17 years
- _ Refusal of participation
- Physical and/or mental burden
- Cognitive limitations
- Insufficient language skills

BMJ Open: first published as 10.1136/bmjopen-2016-014505 on 11 August 2017. Downloaded from http://bmjopen.bmj.com/ on June 11, 2025 at Agence Bibliographique de l Enseignement Superieur (ABES) .

Protected by copyright, including for uses related to text and data mining, Al training, and similar technologies

Recruitment and procedure

Study arm 1

The study registries estimate the end of cancer treatment of their registered patients based on the information available (i.a. time of diagnosis, treatment protocol). They inform the clinic where the patient receives treatment about the study. Healthcare providers at the clinics inform the patients and their families about the study after the end of cancer treatment, ask them to participate and pass a data set containing an invitation and information letter as well as a consent form to contact the family. After patients or parents send the signed consent and their contact data to the Department of Medical Psychology (University Medical Center Hamburg-Eppendorf), the parents are sent a set of baseline questionnaires and consent forms for participation for all included family members. If the signed informed consent form to contact the families is not sent back within four weeks after contacting the clinic where the patient receives treatment, the study registries remind the healthcare providers in the clinics to contact or remind the families where necessary.

Study arm 2

The rehabilitation clinic identifies patients with brain tumour or leukaemia at the beginning of the rehabilitation measure, informs them and their families about the study and asks them to participate. If the families agree to participate and sign the informed consent form, they receive a baseline questionnaire for all family members applicable according the inclusion criteria. At the end of the rehabilitation measure the families receive the second set of questionnaires. After 12 months they receive the final set of questionnaires from the rehabilitation clinic.

If families agree to participate, but have already been recruited into study arm 1, the rehabilitation clinic informs the principal investigator and the family drops out of study arm 1.

 During the quantitative survey period patients from study arm 1 and 2 and their families are informed about the qualitative study. We conduct a consecutive sampling of the first 20-25 families that agree to participate in the interview study. We include multiple family members if both parents agree to participate. However, single parents or families with only one interested parent will also be included. If parents agree to be interviewed about 12-18 months after baseline measurement, they give their informed consent and contact data, where they can be reached via telephone. About 12-18 months after baseline measurement one of the researchers is going to contact them and to conduct the telephone interview.

Outcomes and measurements

Study arms 1 and 2

Quality of Life

Children: Children's health-related quality of life is assessed by the KINDL-R.[30] There are three self-assessment versions (4-6 years, 7-13 years, 14-17 years) and two proxy versions for parents (3-6 years, 7-17 years).[31] In this study we use the self-assessment version for 14- to 17-year olds and the proxy version for parents of 7- to 17-year olds. In an unpublished feasibility study the version for 14- to 17-year olds has also been used for children from 11 to 17 years of age without any difficulties. The KINDL-R includes 24 items covering six dimensions of quality of life (physical well-being, psychological well-being, self-esteem, family, friends and school) and six additional items on the dimension illness.[32] Items refer to the past week and can be rated on a five-point Likert scale from (1) never to (5) always. A total score and seven subscale scores can be calculated. The self-assessment version and the proxy version both have proved to be reliable and valid.[33]

Parents: The Ulm Quality of Life Inventory for Parents (ULQIE) is a 29-item self-report instrument, designed for measuring the quality of life of parents of chronically ill children on

BMJ Open: first published as 10.1136/bmjopen-2016-014505 on 11 August 2017. Downloaded from http://bmjopen.bmj.com/ on June 11, 2025 at Agence Bibliographique de l Enseignement Superieur (ABES) .

Protected by copyright, including for uses related to text and data mining, Al training, and similar technologies

five subscales: functioning, satisfaction with family situation, emotional stress, selffulfillment and general well-being.[34] Parents assess on a five-point Likert scale from (0) never to (4) always their quality of life over the past week. High values indicate a high quality of life.[34] A total score of quality of life in general and five subscale scores can be obtained. The ULQIE has satisfactory psychometric properties.[34]

Emotional and behavioral symptoms

Children: The Strengths and Difficulties Questionnaire (SDQ) is a 25-item instrument to assess strengths and difficulties in behavior of children and adolescents on five different subscales: emotional symptoms, conduct problems, hyperactivity-inattention, peer relationship problems and prosocial behavior.[35] There are two versions: a self-report version for 11- to 16-year olds and a version for parents and teachers of 4- to 16-year olds.[35] Both versions use a three-point Likert scale with (0) not true, (1) somewhat true and (2) certainly true. A total difficulties score as well as five subscale-scores can be calculated. In this study both versions are used to obtain a multiperspective view on the behavior of parents both have adequate psychometric properties.[35, 36]

Depression

Parents: The nine-item depression module (PHQ-9) of the Patient Health Questionnaire (PHQ) is a self-report depression screening questionnaire.[37] The PHQ-9 is used to classify depression severity in parents. The items reflect depression criteria based on the diagnosis criteria for depression disorders of DSM-IV.[38] Answers can be given in four categories from (0) not at all to (3) nearly every day.[39] The total score can be interpreted as the level of depression severity with cut-off values indicating minimal, mild, moderate, moderately

BMJ Open

severe and severe depression.[39] The PHQ-9 has proved to be a valid and reliable questionnaire.[39, 40]

Anxiety

Parents: The Generalized Anxiety Disorder Screener (GAD-7) is a valid and reliable sevenitem self-report instrument designed to identify probable cases of generalized anxiety disorder.[41, 42] In this study the GAD-7 is used to classify symptoms of anxiety in parents. On a four-point Likert scale from (0) not at all to (3) nearly every day subjects report how often they have been bothered by seven symptoms of the generalized anxiety disorder, derived from the DSM-IV diagnostic criteria A, B and C.[38, 42] By using cut-off values the subjects total GAD-7 score can be classified in mild, moderate and severe anxiety symptom levels.[41]

Fear of Progression

Parents: To measure fear of progression in parents of paediatric cancer patients, the adaption of the Fear of Progression Questionnaire for the parental perspective (FoP-Q-SF/PR) is used in this study.[43] The questionnaire contains nine items. Each of the items is scored on a five-point Likert scale from (1) never to (5) very often. A total score can be calculated [44] and a recommended cut-off value can be used for interpretation.[43] The FoP-Q-SF/PR has adequate psychometric properties.[43]

Coping

Children: Coping in paediatric cancer patients and their siblings is measured by the KIDCOPE,[45] which assesses ten different coping strategies: distraction, social withdrawal, wishful thinking, self-criticism, blaming others, problem solving, emotional regulation, cognitive restructuring, social support and resignation. There are two versions of the

BMJ Open: first published as 10.1136/bmjopen-2016-014505 on 11 August 2017. Downloaded from http://bmjopen.bmj.com/ on June 11, 2025 at Agence Bibliographique de l Enseignement Superieur (ABES)

Protected by copyright, including for uses related to text and data mining, AI training, and similar technologies

KIDCOPE: a 15-item version for children (7-12.9 years) and a 11-item version for adolescents (13-18.9 years).[45] In this study we use the version for adolescents. Children rate the frequency of the coping strategy use on a four-point Likert scale and the efficacy of each particular strategy on a five-point Likert scale.[45] The KIDCOPE has a sufficient reliability and validity.[45, 46]

Parents: Coping in parents is measured by the Coping Health Inventory for Parents (CHIP).[47] The CHIP is used to assess the efficacy of different coping strategies in parents.[47] The 45 items are covering three different coping patterns: family (maintaining family integration, cooperation and an optimistic definition of the situation), support (maintaining social support, self-esteem and psychological stability) and medical (understanding the medical situation through communication with other parents and consultation with the medical staff).[48] Ratings are made on a four-point Likert scale from (0) not helpful to (3) extremely helpful. If parents did not use a certain coping strategy, they can specify if they did not use it or if they could not use it.[47] A total score as well as subscale scores can be calculate. Higher scores indicate more helpful coping strategies. The reliability and validity of the CHIP have been proved.[48]

Family Functioning

Parents and children assess the global family functioning on the general functioning subscale of the Mc Master Family Assessment Device (FAD-GF).[49] The subscale is composed of 12 items with a four-point Likert scale from (1) strongly agree to (4) strongly disagree including aspects like acceptance in the family and problem solving behavior. Higher total scores indicate lower family functioning.[49] The FAD-GF has proved to be reliable and valid.[50]

BMJ Open

BMJ Open: first published as 10.1136/bmjopen-2016-014505 on 11 August 2017. Downloaded from http://bmjopen.bmj.com/ on June 11, 2025 at Agence Bibliographique de l Enseignement Superieur (ABES).

data mining, Al training, and similar technologies

Protected by copyright, including for uses related to text and

Additional measures

In addition to the validated scales listed above, we use self-developed items to assess parental burden related to the cancer illness, rehabilitation goals and their attainment, patient satisfaction or participant satisfaction respectively, reintegration and health care use. The self-developed items have been evaluated in an unpublished feasibility study. Received treatments during the rehabilitation measure and recommendations for aftercare are extracted from the medical discharge records in study arm 2. An overview of instruments, assessments and measurement time points (study arm 1 and 2) is displayed in table 1.

Measures	Instruments	baseline/ pre	4-6 months/ post	12 months
Data source: children (≥				
11 years)				
Quality of life	KINDL-R[30-33]	Х	Х	Х
Emotional and behavioral symptoms	Strengths and Difficulties Questionnaire (SDQ)[35, 36]	Х	Х	Х
Coping	KIDCOPE[45, 46]	Х	Х	Х
Family functioning	Family Assessment Device (General Functioning scale; FAD-GF)[49, 50]	Х	Х	Х
Rehabilitation goals ^a	Self-developed items	Х		
Patient/participant satisfaction ^a	Self-developed items		Х	Х
Data source: parent				
Socio-demographic data	Self-developed items	X		
Medical data	Self-developed items (e.g. parental disease, parental health care use)	X		
Quality of life	Ulm Quality of Life Inventory for Parents (ULQIE)[34]	Х	Х	Х
Depression	Patient Health Questionnaire (PHQ- 9)[37, 39, 40]	Х	Х	Х
Anxiety	Generalized Anxiety Disorder Screener (GAD-7)[41, 42]	Х	Х	Х
Fear of progression	FoP-Q-SF/PR[43]	Х	Х	Х
Coping	Coping Health Inventory for Parents (CHIP)[47, 48]	Х	Х	Х

Table 1. Overview of study measures in study arms 1 and 2

BMJ Open: first published as 10.1136/bmjopen-2016-014505 on 11 August 2017. Downloaded from http://bmjopen.bmj.com/ on June 11, 2025 at Agence Bibliographique de l Enseignement Superieur (ABES).

Protected by copyright, including for uses related to text and data mining, AI training, and similar technologies

Family functioning	Family Assessment Device (General	Х	Х	Х
	Functioning scale; FAD-GF)[49, 50]	1	7	1
Parental burden related to	Self-developed items	Х	Х	Х
the cancer illness			71	11
Rehabilitation goals ^a	Self-developed items	Х		
Participant satisfaction ^a	Self-developed items		Х	Х
Reintegration	Self-developed items		Х	Х
About children (patient				
and max. two siblings)				
Socio-demographic data	Self-developed items	Х		
Medical data	Self-developed items (e.g. diagnosis,			
	comorbidity, treatments received, use of	Х	Х	Х
	health care services)			
Quality of life	KINDL-R[30-33]	Х	Х	Х
Emotional and behavioral	Strengths and Difficulties Questionnaire	Х	Х	Х
symptoms	(SDQ)[35, 36]	Λ	Λ	Λ
Reintegration and health	Self-developed items		Х	Х
care use			Λ	Λ
Medical assessment				
Medical data (diagnosis,	Self-developed items	Х		
treatments etc.) ^b		Λ		
Functional impairments ^c	Self-developed items	Х	Х	
Rehabilitation goals ^c	Self-developed items	Х		
Goal attainment ^c	Self-developed items		Х	
Treatments received	Rehabilitation discharge report		V	
during rehabilitation ^a			Х	
Recommendations for	Rehabilitation discharge report		V	
aftercare ^a			Х	

^b from study registries (study arm 1) or rehabilitation physician (study arm 2)

^c assessed by rehabilitation physician (study arm 2)

Study arm 3

The interviews will be conducted using an interview guideline developed on basis of theoretical background and knowledge from prior studies on similar topics. To test the comprehensibility of the questions a pilot interview will be conducted. The interview guideline will cover the following aspects:

BMJ Open

- - How did the process of reintegration in school (for children) and working life (for parents) proceed?
 - What are the experiences regarding facilitating factors and barriers for reintegration?
 - If using rehabilitation measure: which factors were helpful for reintegration? Which aspects were amiss?
 - Which healthcare services did parents and children use after completion of treatment?

Data analyses

Quantitative analyses

The research questions on reintegration, use of rehabilitation measures and the effects of rehabilitation measures (research questions 1, 2 and 5) will be analysed based on data from the combined sample from study arms 1 and 2. Where applicable, the sample will be divided into users and non-users of rehabilitation measures.

The research questions on the rehabilitation process (research questions 3 and 4) are analysed based on data from study arm 2 only.

Baseline scores and follow-up scores are analysed using descriptive analyses and if applicable compared with reference values. Using univariate analyses (t-test, ANOVA) or comparable non-parametric tests, differences between subgroups (e.g. mothers and fathers, cancer patients and siblings, users and non-users of rehabilitation measures, leukaemia and brain tumour patients) will be explored. Correlations will be calculated to explore associations between outcome variables and to measure potential non-independence of data in families.

The longitudinal nature of this study allows multivariate analysis strategies such as regression analysis, multilevel modeling and repeated measure analysis of variance to investigate the role of other factors and to examine changes over time.

Qualitative interviews (study arm 3) will be recorded and transcribed verbatim. Transcripts will be analysed using thematic analysis.[51, 52] Main themes discussed in the interviews will be extracted in a first step. These themes will be subcategorised and discussed. A coding guideline with exemplary codes will be developed and presents the basis for a final coding of the entire material. To verify reliability and validity of the process and the final categories two researchers will conduct parts of the coding independently and discuss their results.

Sample size and power

Sample size calculation indicates that a total sample size of 142 patients is sufficient to detect medium group differences (f=0.25) with a power of 95% at a significance level of p<.05. Considering two measurements medium effects with a power of 85% can be detected with a sample size of 110.

For study arm 1 (study registries) there is an expected patient number of about 224 per year (calculated based on previous annual statistics). Based on an estimated 50% response-rate and a drop-out rate of 30% during follow-up about 118 patients can be included within 18 months of recruitment. However, since the distribution of users and non-users of rehabilitation measures in study arm 1 is unknown and the study has an observational design with a focus on exploratory analyses, we aim to include as many patients as possible during the recruitment period.

For study arm 2 (rehabilitation measure) there is an expected patient number of about 117 per year (calculated based on previous annual statistics). Based on an estimated 50% initial response-rate and a drop-out rate of 30% in 24 months of recruitment about 82 patients can be included.

BMJ Open: first published as 10.1136/bmjopen-2016-014505 on 11 August 2017. Downloaded from http://bmjopen.bmj.com/ on June 11, 2025 at Agence Bibliographique de l Enseignement Superieur (ABES).

Protected by copyright, including for uses related to text and data mining, Al training, and similar technologies

ETHICS AND DISSEMINATION

The medical ethics committee of the Medical Chamber of Hamburg reviewed and approved the study protocol (date: May 20, 2016, number: PV5277). Written information are provided to children (\geq 11 years) and parents and they are asked to give their written informed consent prior to data collection. There are two different information and consent forms for children (11-13 years) and adolescents (14-17 years) with age-appropriate formulations. Parents additionally give their informed consent for their children (\geq 11 years). The project is a naturalistic, observational study. There is no additional study-specific intervention besides the rehabilitation measure as a part of routine care within the framework of this study. The results of this project may help to optimise healthcare services that support the families after the end of cancer treatment with the re-entry into daily life.

The project duration is 42 months. The study was initiated in March 2016. Within the first four months extensive preparatory work was carried out. The recruitment of participants in study arm 1 started in August 2016 and in study arm 2 in July 2016. Completion of data collection is planned to be in June 2019. Data entry, management and analysis as well as the publication of the findings in peer-reviewed journals and at conferences will take place continuously.

DISCUSSION

To the best of our knowledge, only few prospective, longitudinal studies have examined the situation of families with a child with cancer after the end of cancer treatment.[19, 26, 53, 54] So far, there is no study on processes of reintegration of all family members and no research on the role of rehabilitation measures in reintegration into daily life for affected families. The aim of this study is to investigate reintegration systematically and to explore factors associated with this process, especially focusing on rehabilitation measures. We aim to assess different trajectories of reintegration and to identify the role of rehabilitation measures for

childhood cancer survivors and their families. The assessment of several outcomes from both the child's and the parent's view allows for a comprehensive, multiperspective insight in factors influencing reintegration. This might help to further the understanding of the situation of childhood cancer survivors and their families and to identify specific support needs with regard to reintegration. Therefore, the findings of this study may contribute to optimise healthcare services for families affected with childhood cancer and to develop aftercare programmes and interventions to facilitate the re-entry into 'normal' life of childhood cancer survivors and their families.

DECLARATIONS

Acknowledgements

 This study is supported by the 'North Rhine-Westphalia Association for the Fight Against Cancer, Germany' (Arbeitsgemeinschaft für Krebsbekämpfung im Lande Nordrhein-Westfalen, ARGE). The authors acknowledge the teams from the cooperating study registries and the Rehabilitation Clinic Bad Oexen:

- International HIT-MED Registry (I-HIT-MED; University Medical Center Hamburg-Eppendorf; contact person: Prof. Dr. Stefan Rutkowski)
- SIOP-LGG 2004 study (SIOP-LGG; Medical Center Augsburg; contact person: Dr. Astrid K. Gnekow)
- *CoALL-study registry* (CoALL; University Medical Center Hamburg-Eppendorf; contact persons: Prof. Dr. Martin Horstmann, PD Dr. Gabriele Escherich)
- Rehabilitation Clinic Bad Oexen (contact persons: Konstantin Krauth, Dr. Thomas Schulte).

Competing interests

The authors declare that they have no financial and non-financial competing interests.

Funding

The study is funded after peer review by the 'North Rhine-Westphalia Association for the Fight Against Cancer, Germany' (Arbeitsgemeinschaft für Krebsbekämpfung im Lande Nordrhein-Westfalen, ARGE). The ARGE is not involved in the study design, the collection, analysis and interpretation of data and in writing the manuscript.

Authors' contributions

CB is the principal investigator of the study. CB and LI developed the study concept and the design. LI and MLP developed the study materials and acquire the data. MLP and LI will analyse and interpret the data. MLP and LI wrote the first draft of the study protocol. CB revised the first draft critically for important intellectual content. MLP, LI and CB have revised the subsequent drafts critically and approved the final manuscript to be published. MLP, LI and CB agree to be accountable for all aspects of the work.

Data sharing statement

As this manuscript describes a study protocol, we cannot share any data yet.

Abbrevations

ARGE: 'North Rhine-Westphalia Association for the Fight Against Cancer, Germany'

(Arbeitsgemeinschaft für Krebsbekämpfung im Lande Nordrhein-Westfalen)

CHIP: Coping Health Inventory for Parents

CoALL: CoALL-study registry

FAD-GF: Family Assessment Device (General Functioning scale)

GAD-7: Generalized Anxiety Disorder Screener

I-HIT-MED: International HIT-MED Registry

Protected by copyright, including for uses related to text and data mining, Al training, and similar technologies

BMJ Open: first published as 10.1136/bmjopen-2016-014505 on 11 August 2017. Downloaded from http://bmjopen.bmj.com/ on June 11, 2025 at Agence Bibliographique de l Enseignement Superieur (ABES) .

- PHQ-9: Patient Health Questionnaire
- SDQ: Strengths and Difficulties Questionnaire
- SIOP-LGG: SIOP-LGG 2004 study
- ULQIE: Ulm Quality of Life Inventory for Parents

REFERENCES

 Engelen V, Koopman HM, Detmar SB, et al. Health-related quality of life after completion of successful treatment for childhood cancer. *Pediatr Blood Cancer* 2011;56(4):646-53 doi: 10.1002/pbc.22795 [Published Online First: 22 December 2010].

2 Reinfjell T, Lofstad GE, Nordahl HM, et al. Children in remission from acute lymphoblastic leukaemia: mental health, psychosocial adjustment and parental functioning. *Eur J Cancer Care* 2009;18(4):364-70 doi: 10.1111/j.1365-2354.2008.00954.x [Published Online First: 31 March 2009].

3 Inhestern L, Beierlein V, Krauth KA, et al. Belastungen bei Eltern krebskranker Kinder in der familienorientierten Rehabilitation [Burden of parents of pediatric cancer patients in pediatric-oncological rehabilitation]. *Prax Kinderpsychol Kinderpsychiatr* 2017;66(3):179-93 doi: 10.13109/prkk.2017.66.3.179.

4 Barrera M, Atenafu E. Cognitive, educational, psychosocial adjustment and quality of life of children who survive hematopoietic SCT and their siblings. *Bone Marrow Transplant* 2008;42(1):15-21 doi: 10.1038/bmt.2008.84 [Published Online First: 31 March 2008].

5 Wenninger K, Helmes A, Bengel J, et al. Coping in long-term survivors of childhood cancer: relations to psychological distress. *Psychooncology* 2013;22(4):854-61 doi: 10.1002/pon.3073 [Published Online First: 28 March 2012].

BMJ Open

6 Schrag NM, McKeown RE, Jackson KL, et al. Stress-related mental disorders in childhood cancer survivors. *Pediatr Blood Cancer* 2008;50(1):98-103 doi: 10.1002/pbc.21285 [Published Online First: 3 July 2007].

7 Long KA, Marsland AL. Family adjustment to childhood cancer: A systematic review. *Clin Child Fam Psychol Rev* 2011;14(1):57-88 doi: 10.1007/s10567-010-0082-z [Published Online First: 4 March 2011].

8 Pai ALH, Greenley RN, Lewandowski A, et al. A meta-analytic review of the influence of pediatric cancer on parent and family functioning. *J Fam Psychol* 2007;21(3):407-15 doi: 10.1037/0893-3200.21.3.407.

9 McCaffrey CN. Major stressors and their effects on the well-being of children with cancer. *J Pediatr Nurs* 2006;21(1):59-66 doi: 10.1016/j.pedn.2005.07.003 [Published Online First: 20 January 2006].

10 Kazak AE, Alderfer M, Rourke MT, et al. Posttraumatic stress disorder (PTSD) and posttraumatic stress symptoms (PTSS) in families of adolescent childhood cancer survivors. *J Pediatr Psychol* 2004;29(3):211-19 doi: 10.1093/jpepsy/jsh022.

11 Litzelman K, Catrine K, Gangnon R, et al. Quality of life among parents of children with cancer or brain tumors: the impact of child characteristics and parental psychosocial factors. *Qual Life Res* 2011;20(8):1261-69 doi: 10.1007/s11136-011-9854-2 [Published Online First: 02 February 2011].

12 Kerr LM, Harrison MB, Medves J, et al. Understanding the supportive care needs of parents of children with cancer: an approach to local needs assessment. *J Pediatr Oncol Nurs* 2007;24(5):279-93 doi: 10.1177/1043454207304907.

13 Rodriguez EM, Dunn MJ, Zuckerman T, et al. Cancer-related sources of stress for children with cancer and their parents. *J Pediatr Psychol* 2012;37(2):185-97 doi: 10.1093/jpepsy/jsr054 [Published Online First: 13 August 2011].

14 Alderfer MA, Long KA, Lown EA, et al. Psychosocial adjustment of siblings of children with cancer: a systematic review. *Psychooncology* 2010;19(8):789-805 doi: 10.1002/pon.1638 [Published Online First: 27 October 2009].

15 Houtzager BA, Grootenhuis MA, Last BF. Adjustment of siblings to childhood cancer: a literature review. *Support Care Cancer* 1999;7(5):302-20 doi: 10.1007/s005200050268.

16 Kaatsch P, Grabow D, Spix C. German Childhood Cancer Registry - Annual Report 2016 (1980-2015): Institute of Medical Biostatistics, Epidemiology and Informatics (IMBEI) at the University Medical Center of the Johannes Gutenberg University Mainz 2016.

17 McKenzie SE, Curle C. 'The end of treatment is not the end': parents' experiences of their child's transition from treatment for childhood cancer. *Psychooncology* 2012;21(6):647-54 doi: 10.1002/pon.1953 [Published Online First: 10 March 2011].

18 Labay LE, Mayans S, Harris MB. Integrating the child into home and community following the completion of cancer treatment. *J Pediatr Oncol Nurs* 2004;21(3):165-69 doi: 10.1177/1043454204264396.

19 Hovén E, von Essen L, Norberg AL. A longitudinal assessment of work situation, sick leave, and household income of mothers and fathers of children with cancer in Sweden. *Acta Oncol* 2013;52(6):1076-85 doi: 10.3109/0284186X.2012.760846 [Published Online First: 23 Jan 2013].

20 Wikman A, Hovén E, Cernvall M, et al. Parents of children diagnosed with cancer: Work situation and sick leave, a five-year post end-of-treatment or a child's death follow-up study. *Acta Oncol* 2016;55(9-10):1152-57 doi: 10.3109/0284186X.2016.1167956 [Published Online First: 9 May 2016].

21 Ach E, Gerhardt CA, Barrera M, et al. Family factors associated with academic achievement deficits in pediatric brain tumor survivors. *Psychooncology* 2013;22(8):1731-37 doi: 10.1002/pon.3202 [Published Online First: 12 October 2012].

BMJ Open

22 Arbeitsgemeinschaft Familienorientierte Rehabilitation (AGFOR). Positionspapier zur familienorientierten Rehabilitation bei krebskranken Kindern. 2001. https://www.kinderkrebsinfo.de/fachinformationen/psapoh/rehabilitation/index_ger.html
[accessed April 2017].

23 Schröder HM, Lilienthal S, Schreiber-Gollwitzer BM, et al. Psychosoziale Versorgung in der Pädiatrischen Onkologie und Hämatologie. 2013. http://www.awmf.org/leitlinien/detail/ll/025-002.html [accessed April 2017].

24 Besier T, Holling H, Schlack R, et al. Impact of a family-oriented rehabilitation programme on behavioural and emotional problems in healthy siblings of chronically ill children. *Child Care Health Dev* 2010;36(5):686-95 doi: 10.1111/j.1365-2214.2010.01085.x [Published Online First: 25 March 2010].

25 Häberle H, Schwarz R, Mathes L. Familienorientierte Betreuung bei krebskranken Kindern und Jugendlichen [Family orientated interventions of children and adolescents with cancer disease]. *Prax Kinderpsychol Kinderpsychiatr* 1997;46(6):405-19.

26 West CA, Besier T, Borth-Bruhns T, et al. Effectiveness of a family-oriented rehabilitation program on the quality of life of parents of chronically ill children. *Klin Padiatr* 2009;221(4):241-46 doi: 10.1055/s-0029-1216364 [Published Online First: 23 July 2009].

27 van Buiren M, Häberle H, Mathes L, et al. Rehabilitation von Familien krebskranker Kinder und Jugendlicher – Psychosozialer Langzeitverlauf [Rehabilitation of families of childhood cancer patients – long-term psychosocial follow-up]. *Klin Padiatr* 1998;210(4):304-09 doi: 10.1055/s-2008-1043897.

28 Goldbeck L, Holling I, Schlack R, et al. The impact of an inpatient family-oriented rehabilitation program on parent-reported psychological symptoms of chronically ill children. *Klin Padiatr* 2011;223(2):79-84 doi: 10.1055/s-0030-1262831 [Published Online First: 9 September 2010].

 BMJ Open: first published as 10.1136/bmjopen-2016-014505 on 11 August 2017. Downloaded from http://bmjopen.bmj.com/ on June 11, 2025 at Agence Bibliographique de l Enseignement Superieur (ABES)

29 Inhestern L, Beierlein V, Krauth KA, et al. Belastungen und Reha-Ziele von Familien in der pädiatrisch-onkologischen Rehabilitation [Burden and rehabilitation goals of families in pediatric-oncological rehabilitation]. *Prax Kinderpsychol Kinderpsychiatr* 2017;66(3):194-208 doi: 10.13109/prkk.2017.66.3.194.

30 Ravens-Sieberer U, Bullinger M. Der Kindl-R Fragebogen zur Erfassung der gesundheitsbezogenen Lebensqualität bei Kindern und Jugendlichen – Revidierte Form. In: Schumacher J, Klaiberg A, Brähler E, eds. Diagnostische Verfahren zu Lebensqualität und Wohlbefinden. 1st ed. Göttingen: Hogrefe 2003:184-88.

31 Ravens-Sieberer U, Bullinger M. KINDL-R. Questionnaire for measuring health-related quality of life in children and adolescents. Revised version. Manual. 2000. https://www.kindl.org/english/manual/ [accessed March 2017].

32 Ellert U, Ravens-Sieberer U, Erhart M, et al. Determinants of agreement between selfreported and parent-assessed quality of life for children in Germany – results of the German Health Interview and Examination Survey for Children and Adolescents (KiGGS). *Health Qual Life Outcomes* 2011;9:102 doi: 10.1186/1477-7525-9-102.

33 Erhart M, Ellert U, Kurth B-M, et al. Measuring adolescents' HRQoL via self reports and parent proxy reports: An evaluation of the psychometric properties of both versions of the KINDL-R instrument. *Health Qual Life Outcomes* 2009;7(1):77 doi: 10.1186/1477-7525-7-77 [Published Online First: 26 August 2009].

34 Goldbeck L, Storck M. Das Ulmer Lebensqualitäts-Inventar für Eltern chronisch kranker Kinder (ULQIE) [ULQIE: a quality-of-life inventory for parents of chronically ill children]. *Z Klin Psychol Psychother* 2002;31(1):31-39 doi: 10.1026/0084-5345.31.1.31 [Published Online First: 1 Januar 2002].

35 Klasen H, Woerner W, Rothenberger A, et al. Die deutsche Fassung des Strengths and Difficulties Questionnaire (SDQ-Deu) – Übersicht und Bewertung erster Validierungs- und Normierungsbefunde [German version of the Strength and Difficulties Questionnaire (SDQ-

 German) – overview and evaluation of initial validation and normative results]. *Prax Kinderpsychol Kinderpsychiatr* 2003;52(7):491-502.
36 Woerner W, Becker A, Friedrich C, et al. Normierung und Evaluation der deutschen Elternversion des Strengths and Difficulties Questionnaire (SDQ): Ergebnisse einer repräsentativen Felderhebung [Normative data and evaluation of the German parent-rated Strengths and Difficulties Questionnaire (SDQ): results of a representative field study]. *Z Kinder Jugendpsychiatr Psychother* 2002;30(2):105-12 doi: 10.1024//1422-4917.30.2.105.
37 Löwe B, Kroenke K, Herzog W, et al. Measuring depression outcome with a brief self-report instrument: sensitivity to change of the Patient Health Questionnaire (PHQ-9). *J Affect Disord* 2004;81(1):61-66 doi: 10.1016/S0165-0327(03)00198-8 [Published Online First: 26 September 2003].
38 American Psychiatric Association. Diagnostic and Statistical Manual of Mental Disorders: DSM-IV-TR. 4th ed. Washington, DC: American Psychiatric Association 2000.

39 Kroenke K, Spitzer RL, Williams JB. The PHQ-9: validity of a brief depression severity measure. *J Gen Intern Med* 2001;16(9):606-13 doi: 10.1046/j.1525-1497.2001.016009606.x.

40 Martin A, Rief W, Klaiberg A, et al. Validity of the Brief Patient Health Questionnaire Mood Scale (PHQ-9) in the general population. *Gen Hosp Psychiatry* 2006;28(1):71-77 doi: 10.1016/j.genhosppsych.2005.07.003 [Published Online First: 27 December 2005].

41 Spitzer RL, Kroenke K, Williams JB, et al. A brief measure for assessing generalized anxiety disorder: the GAD-7. *Arch Intern Med* 2006;166(10):1092-97 doi: 10.1001/archinte.166.10.1092.

42 Löwe B, Decker O, Müller S, et al. Validation and standardization of the Generalized Anxiety Disorder Screener (GAD-7) in the general population. *Med Care* 2008;46(3):266-74 doi: 10.1097/MLR.0b013e318160d093.

43 Schepper F, Abel K, Herschbach P, et al. Progredienzangst bei Eltern krebskranker Kinder: Adaptation eines Fragebogens und Korrelate [Fear of progression in parents of children with

 cancer: adaptation of the Fear of Progression Questionnaire and correlates]. *Klin Padiatr* 2015;227(3):151-56 doi: 10.1055/s-0035-1545352 [Published Online First: 26 March 2015]. 44 Mehnert A, Herschbach P, Berg P, et al. Progredienzangst bei Brustkrebspatientinnen – Validierung der Kurzform des Progredienzangstfragebogens PA-F-KF [Fear of progression in breast cancer patients – validation of the short form of the Fear of Progression Questionnaire (FoP-Q-SF)]. *Z Psychosom Med Psychother* 2006;52(3):274-88 doi: 10.13109/zptm.2006.52.3.274.

45 Rathner G, Zangerle M. Copingstrategien bei Kindern und Jugendlichen mit Diabetes mellitus: Die deutschsprachige Version des KIDCOPE [Coping strategies of children and adolescents with diabetes mellitus: the German language version of KIDCOPE]. *Z Klin Psychol Psychiatr Psychother* 1996;44(1):49-74.

46 Spirito A, Stark LJ, Williams C. Development of a brief coping checklist for use with pediatric populations. *J Pediatr Psychol* 1988;13(4):555-74 doi: 10.1093/jpepsy/13.4.555.

47 McCubbin HI, McCubbin MA, Cauble AE, et al. Fragebogen zur elterlichen krankheitsbewältigung: Coping Health Inventory for Parents (CHIP) – Deutsche Version [Coping Health Inventory for Parents (CHIP) – German version]. *Kindh Entwickl* 2001;10(1):28-35 doi: 10.1026//0942-5403.10.1.28 [Published Online First: 1 September 2006].

48 McCubbin HI, McCubbin MA, Patterson JM, et al. CHIP. Coping Health Inventory for Parents: an assessment of parental coping patterns in the care of the chronically ill child. *J Marriage Fam* 1983;45(2):359-70 doi: 10.2307/351514.

49 Epstein NB, Baldwin LM, Bishop DS. The McMaster Family Assessment Device. J Marital Fam Ther 1983;9(2):171-80 doi: 10.1111/j.1752-0606.1983.tb01497.x.

50 Kabacoff RI, Miller IW, Bishop DS, et al. A psychometric study of the McMaster Family Assessment Device in psychiatric, medical, and nonclinical samples. *J Fam Psychol* 1990;3(4):431-39 doi: 10.1037/0893-3200.3.4.431.

BMJ Open

51 Mayring P. Qualitative Inhaltsanalyse: Grundlagen und Techniken [Qualitative content analysis: basics and techniques]. 10th ed. Weinheim Basel: Beltz Verlag 2008.

52 Braun V, Clarke V. Using thematic analysis in psychology. *Qual Res Psychol* 2006;3(2):77-101 doi: 10.1191/1478088706qp063oa [Published Online First: 21 July 2008].

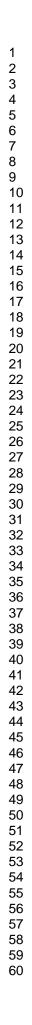
53 Jörngården A, Mattsson E, von Essen L. Health-related quality of life, anxiety and depression among adolescents and young adults with cancer: A prospective longitudinal study. *Eur J Cancer* 2007;43(13):1952-58 doi: 10.1016/j.ejca.2007.05.031 [Published Online First: 12 July 2007].

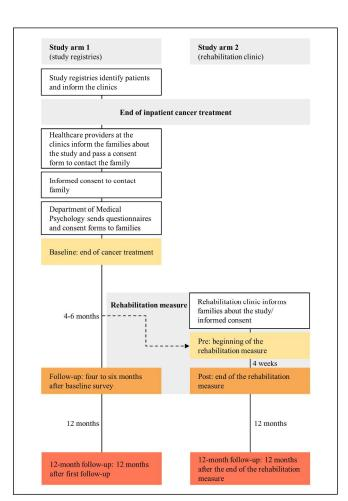
54 Sawyer M, Antoniou G, Toogood I, et al. Childhood cancer: A 4-year prospective study of the psychological adjustment of children and parents. *J Pediatr Hematol Oncol* 2000;22(3):214-20.

FIGURES

Figure 1. Study recruitment and procedure in study arms 1 and 2......8

BMJ Open: first published as 10.1136/bmjopen-2016-014505 on 11 August 2017. Downloaded from http://bmjopen.bmj.com/ on June 11, 2025 at Agence Bibliographique de I Enseignement Superieur (ABES) . Protected by copyright, including for uses related to text and data mining, Al training, and similar technologies.





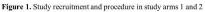


Figure 1. Study recruitment and procedure in study arms 1 and 2 $% \left(1-\frac{1}{2}\right) =0$

190x275mm (300 x 300 DPI)

BMJ Open

The role of rehabilitation measures in reintegration of children with brain tumour or leukaemia and their families after completion of cancer treatment - A study protocol

Journal:	BMJ Open	
Manuscript ID	bmjopen-2016-014505.R2	
Article Type:	Protocol	
Date Submitted by the Author:	24-May-2017	
Complete List of Authors:	 Peikert, Mona; University Medical Center Hamburg-Eppendorf, Departmen of Medical Psychology Inhestern, Laura; University Medical Center Hamburg-Eppendorf, Department of Medical Psychology Bergelt, Corinna; University Medical Center Hamburg-Eppendorf, Department of Medical Psychology 	
Primary Subject Heading :	Oncology	
Secondary Subject Heading:	Paediatrics, Health services research	
Keywords:	Keywords: Paediatric oncology < ONCOLOGY, Neurological oncology < ONCOLOGY Leukaemia < ONCOLOGY, MENTAL HEALTH	

SCHOLARONE" Manuscripts

BMJ Open

The role of rehabilitation measures in reintegration of children with brain tumour or leukaemia and their families after completion of cancer treatment - A study protocol

Mona L Peikert¹*, Laura Inhestern¹*, Corinna Bergelt¹

¹ Department of Medical Psychology, University Medical Center Hamburg-Eppendorf, Hamburg, Germany

* Joint first authorship. MLP and LI contributed equally to this paper.

Corresponding author:

Mona Leandra Peikert

Department of Medical Psychology

University Medical Center Hamburg-Eppendorf

Martinistraße 52

20246 Hamburg

Germany

E-Mail: m.peikert@uke.de

Tel.: +49 40 7410-56808

Word count (excluding title page, abstract, strengths and limitations of this study, references, declarations): 4372

ABSTRACT

Introduction: For ill children as well as for their parents and siblings childhood cancer poses a major challenge. Little is known about the reintegration into daily life of childhood cancer survivors and their families. The aim of this prospective observational study is to further the understanding of the role of rehabilitation measures in the reintegration process of childhood leukaemia or brain tumour survivors and their family members after the end of cancer treatment.

Methods and analysis: This prospective observational study consists of three study arms: a quantitative study in cooperation with three German paediatric oncological study registries (study arm 1), a quantitative study in cooperation with a rehabilitation clinic which offers a family-oriented paediatric oncological rehabilitation programme (study arm 2) and a qualitative study at 12-month follow-up including families from the study arms 1 and 2 (study arm 3). In study arm 1 children, parents and siblings are surveyed after treatment (baseline), four to six months after baseline measurement and at 12-month follow-up. In study arm 2 data is collected at the beginning and at the end of the rehabilitation measure and at 12-month follow-up. Families are assessed with standardised questionnaires on quality of life, emotional and behavioral symptoms, depression, anxiety, fear of progression, coping and family functioning. Further, self-developed items on rehabilitation aims and reintegration into daily life are used. Where applicable, users and non-users of rehabilitation measures will be compared regarding the outcome parameters. Longitudinal data will be analysed by means of multivariate analysis strategies. Reference values will be used for comparisons if applicable. Qualitative data will be analysed using thematic analysis.

Ethics and dissemination: This study has been approved by the medical ethics committee of the Medical Chamber of Hamburg. Data will be published in peer-reviewed journals and presented at conferences.

BMJ Open

Keywords: childhood cancer, leukaemia, brain tumour, survivor, family-oriented rehabilitation, parents, siblings

Strengths and limitations of this study

- The study includes users and non-users of a family-oriented rehabilitation programme and thus enables the investigation of facilitating factors and barriers for the utilisation of rehabilitation measures as well as its role in long-term reintegration processes.
- The inclusion of childhood cancer survivors, their parents and siblings allows for multiperspective analyses on long-term developments and factors influencing the families' reintegration into daily life after childhood cancer.
- The results of this study may help to identify specific needs for support after the end of cancer treatment and to optimise healthcare services that support the families with the re-entry into 'normal' life.
- Due to the mainly questionnaire based study design and thus the required sufficient German language skills a selection bias cannot be ruled out.
- Ethical guidelines and the effort to carry out a nationwide study require a complex recruitment scheme in which a subsequent non-responder analysis can only be conducted for medical data.

INTRODUCTION

Cancer diagnosis in children and adolescents leads to major disruption in their own lives and in the whole family. Depending on diagnosis and treatment, children and adolescents are torn out of their daily life such as family and social life as well as school for months or even for years. Children and adolescents with cancer suffer from physical changes and display impaired quality of life and well-being compared to their healthy peers.[1-3] Behavioral changes and difficulties in reintegrating in school can occur in consequence of cancer disease and treatment.[4] Even after the end of cancer treatment childhood cancer patients show elevated emotional distress and have an increased risk for developing mental-health problems.[5, 6]

Likewise, parents and siblings of the patient are confronted with major changes and burden in their lives when a child is diagnosed with cancer.[7, 8] In addition to the life-threatening disease, separation of family members due to hospital stays, social isolation or financial difficulties impact families.[9] Parents of childhood cancer patients report posttraumatic stress and low quality of life.[10, 11] They experience fear of progression and are highly emotionally burdened.[12, 13] Healthy siblings often experience the loss of parental attention and have to fulfil new responsibilities and roles within the family.[14] They show emotional reactions such as elevated distress and anxiety levels as well as behavioral problems or difficulties in school.[15]

The most frequent cancer diagnoses in children under the age of 18 years in Germany are leukaemia and brain tumours.[16] Due to improved treatment methods the five-year survival rate in Germany has increased to approximately 80% for childhood cancer patients under the age of 15 years.[16] However, childhood cancer patients and their families are at risk for long-term consequences. In this study, the end of cancer treatment is defined as the end of intensive cancer treatments such as chemotherapy, radiation, surgery and stem cell transplantation or bone marrow transplantation. After the end of cancer treatment, patients

BMJ Open

BMJ Open: first published as 10.1136/bmjopen-2016-014505 on 11 August 2017. Downloaded from http://bmjopen.bmj.com/ on June 11, 2025 at Agence Bibliographique de l Enseignement Superieur (ABES)

Protected by copyright, including for uses related to text and data mining, Al training, and similar technologies

and their families are discharged from structured treatment plans to a new daily life – a milestone for many families. They want to look forward and try to restore family life to normality as before the disease.[17] While they are relieved surviving the disease, families describe returning to daily life as a difficult time.[18] In particular parents can experience feelings of exhaustion and inner emptiness after a long time of exceptional circumstances requiring them to function and to pull through.[17] After a long period of absence from school for the children and from working life for the parents, re-entry and reintegration are the next steps after the end of cancer treatment.[19, 20] Still, familial conflicts can impede scholastic reintegration.[21]

In the German rehabilitation system two rehabilitation concepts are established to support childhood cancer patients and their families after the inpatient cancer treatment.[22, 23] Family-oriented rehabilitation was developed for childhood cancer patients (\leq 15 years), their parents and healthy siblings.[22] The primary aim of the four-week inpatient rehabilitation programme is to achieve the patients' rehabilitation goals and to ensure the treatment success.[22] Therefore, multiprofessional therapeutic teams of physicians, clinical psychologists, social education workers and other professionals offer group or individual therapies and activities as required for all family members during the rehabilitation programme in small groups was developed to adapt to the specific developmental needs of adolescents (e.g. support with development of autonomy).[22] In this rehabilitation programme adolescents are not accompanied by their family members.

So far, only a few studies evaluated family-oriented rehabilitation programmes. Overall a positive impact on quality of life and psychological symptoms in patients, siblings and parents could be found.[3, 24-28] In a recent study a different evaluation approach has been pursued. The authors analysed 422 medical discharge summaries of children and adolescents who participated in a paediatric oncological rehabilitation measure.[29] According to rehabilitation

BMJ Open: first published as 10.1136/bmjopen-2016-014505 on 11 August 2017. Downloaded from http://bmjopen.bmj.com/ on June 11, 2025 at Agence Bibliographique de l Enseignement Superieur (ABES)

Protected by copyright, including for uses related to text and data mining, AI training, and similar technologies

physicians' opinion 86% of the children and adolescents achieved their rehabilitation goals such as the improvement of physical efficiency and the integration in peer group. However, until now there are no longitudinal studies with an adequate reference group and previous studies focused primarily on aspects like quality of life.[24, 26, 28] Thereby, parental fear of progression or family functioning have not been investigated in the context of family-oriented rehabilitation programmes. Furthermore, in Germany there is no systematic data available on the participation rate in family-oriented paediatric cancer rehabilitation programmes. Expert ratings range from 30-100% (unpublished pilot data). Moreover, little is known about the reintegration of childhood cancer survivors and their families into daily life after the end of cancer treatment and the potential role of rehabilitation measures in the reintegration go this study is to further the understanding of the process of reintegration of paediatric cancer survivors and their family members after the end of cancer treatment and the role of rehabilitation measures in this process.

The main research questions are:

- 1) Reintegration: which factors impede or facilitate reintegration?
- 2) Use of rehabilitation measures: which factors impede or facilitate use of rehabilitation measures?
- 3) Rehabilitation process: which factors influence activity and participation of families during and after the rehabilitation measure?
- 4) Rehabilitation process: which treatments do patients and families receive during the rehabilitation measure and how are rehabilitation goals, treatments and goal attainment associated?
- 5) Effects of rehabilitation measures: which are the long-term effects of rehabilitation measures with regard to reintegration and psychosocial outcomes?

METHODS AND ANALYSIS

Design

In order to address the research questions with regard to the role of rehabilitation measures in the reintegration of children and their families after completion of cancer treatment mentioned above, we conduct a prospective observational study with a longitudinal design including a baseline measurement and two follow-up measurements. The study focusses on the most frequent childhood cancers in Germany [16] and thus includes children with brain tumour or leukaemia and their families.

The investigation of factors associated with the use of rehabilitation measures and the role of rehabilitation measures for the reintegration after the end of cancer treatment requires the inclusion of a comparison group of non-users. Therefore, this study aims to include a consecutive sample of patients and families at the end of cancer treatment in order to include both subsequent users and non-users of rehabilitation measures.

The study will consist of three study arms:

- The first study arm is conducted as a quantitative study in cooperation with three German nationwide paediatric oncological study registries in which childhood cancer patients with high and low grade brain tumours as well as leukaemia are registered (main research focus: participation versus non-participation in rehabilitation measures).
- The second study arm is a quantitative study in cooperation with a rehabilitation clinic offering a family-oriented paediatric cancer rehabilitation programme (main research focus: rehabilitation process).
- The third study arm is a qualitative interview study including 20-25 families from study arms 1 and 2 (main research focus: deeper understanding of the reintegration processes).

BMJ Open: first published as 10.1136/bmjopen-2016-014505 on 11 August 2017. Downloaded from http://bmjopen.bmj.com/ on June 11, 2025 at Agence Bibliographique de l Enseignement Superieur (ABES)

Protected by copyright, including for uses related to text and data mining, AI training, and similar technologies

Measurement time points

Study arm 1 (study registries):

Baseline: end of cancer treatment

Follow-up: four to six months after baseline survey

12-month follow-up: 12 months after first follow-up

Study arm 2 (rehabilitation clinic):

Pre: beginning of the rehabilitation measure

Post: end of the rehabilitation measure

12-month follow-up: 12 months after the end of the rehabilitation measure

Study arm 3 (qualitative study):

12-month follow-up

The different measurement time points in study arm 1 and 2 have been chosen for two reasons. First, the timing of the entry into a rehabilitation measure depends on the families and their specific situation. Consequently, we cannot survey families after the end of cancer treatment in study arm 2. Second, the follow-up measurement in study arm 1 is temporally delayed in comparison to the post measurement in study arm 2 because we want to give the families the chance to use a rehabilitation measure between the first two measurement time points in order to receive matching times of measurements for the last two measurements in both study arms.

Participants from study arm 1 who attend the rehabilitation measure in the cooperating rehabilitation clinic drop out of study arm 1 and subsequently are surveyed in study arm 2. An overview of the recruitment and procedure in the study arms 1 and 2 is displayed in figure 1.

BMJ Open

Cooperation partners

The recruitment of participants in study arm 1 is carried out in cooperation with the *International HIT-MED Registry* (I-HIT-MED; University Medical Center Hamburg-Eppendorf; ClinicalTrials.gov Identifier: NCT02417324), the study registry of the *SIOP-LGG 2004 study* (SIOP-LGG; Medical Center Augsburg; ClinicalTrials.gov Identifier: NCT00276640) and the *CoALL-study registry* (CoALL; University Medical Center Hamburg-Eppendorf; ClinicalTrials.gov Identifier: NCT01228331). The treatment group in study arm 2 is recruited in the Rehabilitation Clinic Bad Oexen.

Inclusion and exclusion criteria

In study arms 1 and 2 children and adolescents (\geq 11 years) and their siblings (\geq 11 years) as well as their parents are surveyed. Parents can be biological or social parents or other attachment figures. In study arm 1 inclusion and exclusion criteria will be assessed by the study registries (age, diagnosis) and the healthcare providers in the clinics. The rehabilitation physicians will assess inclusion and exclusion criteria at the beginning of the rehabilitation measure in study arm 2.

Inclusion criteria

- Brain tumour or leukaemia diagnosis (patients with low grade brain tumours and their families are only included if the patient received radiation or chemotherapy)
- Patients' age under 18 years
- Signed informed consent

Exclusion criteria

- Different diagnosis than brain tumour or leukaemia
- Patients' age over 17 years

Refusal of participation

Cognitive limitations

Recruitment and procedure

Study arm 1

Physical and/or mental burden

Insufficient language skills

BMJ Open: first published as 10.1136/bmjopen-2016-014505 on 11 August 2017. Downloaded from http://bmjopen.bmj.com/ on June 11, 2025 at Agence Bibliographique de l Enseignement Superieur (ABES) .

Protected by copyright, including for uses related to text and data mining, Al training, and similar technologies

The study registries estimate the end of cancer treatment of their registered patients based on the information available (i.a. time of diagnosis, treatment protocol). They inform the clinic where the patient receives treatment about the study. Healthcare providers at the clinics inform the patients and their families about the study after the end of cancer treatment, ask them to participate and pass a data set containing an invitation and information letter as well as a consent form to contact the family. After patients or parents send the signed consent and their contact data to the Department of Medical Psychology (University Medical Center Hamburg-Eppendorf), the parents are sent a set of baseline questionnaires and consent forms for participation for all included family members. If the signed informed consent form to contact the families is not sent back within four weeks after contacting the clinic where the patient receives treatment, the study registries remind the healthcare providers in the clinics to

Study arm 2

contact or remind the families where necessary.

The rehabilitation clinic identifies patients with brain tumour or leukaemia at the beginning of the rehabilitation measure, informs them and their families about the study and asks them to participate. If the families agree to participate and sign the informed consent form, they receive a baseline questionnaire for all family members applicable according the inclusion criteria. At the end of the rehabilitation measure the families receive the second set of

For peer review only - http://bmjopen.bmj.com/site/about/guidelines.xhtml

BMJ Open: first published as 10.1136/bmjopen-2016-014505 on 11 August 2017. Downloaded from http://bmjopen.bmj.com/ on June 11, 2025 at Agence Bibliographique de l Enseignement Superieur (ABES)

Protected by copyright, including for uses related to text and data mining, AI training, and similar technologies

questionnaires. After 12 months they receive the final set of questionnaires from the rehabilitation clinic.

If families agree to participate, but have already been recruited into study arm 1, the rehabilitation clinic informs the principal investigator and the family drops out of study arm 1.

Study arm 3

During the quantitative survey period patients from study arm 1 and 2 and their families are informed about the qualitative study. We conduct a consecutive sampling of the first 20-25 families that agree to participate in the interview study. We include multiple family members if both parents agree to participate. However, single parents or families with only one interested parent will also be included. If parents agree to be interviewed about 12-18 months after baseline measurement, they give their informed consent and contact data, where they can be reached via telephone. About 12-18 months after baseline measurement one of the researchers is going to contact them and to conduct the telephone interview.

Outcomes and measurements

Study arms 1 and 2

Quality of Life

Children: Children's health-related quality of life is assessed by the KINDL-R.[30] There are three self-assessment versions (4-6 years, 7-13 years, 14-17 years) and two proxy versions for parents (3-6 years, 7-17 years).[31] In this study we use the self-assessment version for 14- to 17-year olds and the proxy version for parents of 7- to 17-year olds. In an unpublished feasibility study the version for 14- to 17-year olds has also been used for children from 11 to 17 years of age without any difficulties. The KINDL-R includes 24 items covering six dimensions of quality of life (physical well-being, psychological well-being, self-esteem, family, friends and school) and six additional items on the dimension illness.[32] Items refer

to the past week and can be rated on a five-point Likert scale from (1) never to (5) always. A total score and seven subscale scores can be calculated. The self-assessment version and the proxy version both have proved to be reliable and valid.[33]

Parents: The Ulm Quality of Life Inventory for Parents (ULQIE) is a 29-item self-report instrument, designed for measuring the quality of life of parents of chronically ill children on five subscales: functioning, satisfaction with family situation, emotional stress, self-fulfillment and general well-being.[34] Parents assess on a five-point Likert scale from (0) never to (4) always their quality of life over the past week. High values indicate a high quality of life.[34] A total score of quality of life in general and five subscale scores can be obtained. The ULQIE has satisfactory psychometric properties.[34]

Emotional and behavioral symptoms

 Children: The Strengths and Difficulties Questionnaire (SDQ) is a 25-item instrument to assess strengths and difficulties in behavior of children and adolescents on five different subscales: emotional symptoms, conduct problems, hyperactivity-inattention, peer relationship problems and prosocial behavior.[35] There are two versions: a self-report version for 11- to 16-year olds and a version for parents and teachers of 4- to 16-year olds.[35] Both versions use a three-point Likert scale with (0) not true, (1) somewhat true and (2) certainly true. A total difficulties score as well as five subscale-scores can be calculated. In this study both versions are used to obtain a multiperspective view on the behavior of paediatric cancer patients and their siblings. The self-report version and the version for parents both have adequate psychometric properties.[35, 36]

Depression

Parents: The nine-item depression module (PHQ-9) of the Patient Health Questionnaire (PHQ) is a self-report depression screening questionnaire.[37] The PHQ-9 is used to classify

BMJ Open

BMJ Open: first published as 10.1136/bmjopen-2016-014505 on 11 August 2017. Downloaded from http://bmjopen.bmj.com/ on June 11, 2025 at Agence Bibliographique de l Enseignement Superieur (ABES)

Protected by copyright, including for uses related to text and data mining, Al training, and similar technologies

 depression severity in parents. The items reflect depression criteria based on the diagnosis criteria for depression disorders of DSM-IV.[38] Answers can be given in four categories from (0) not at all to (3) nearly every day.[39] The total score can be interpreted as the level of depression severity with cut-off values indicating minimal, mild, moderate, moderately severe and severe depression.[39] The PHQ-9 has proved to be a valid and reliable questionnaire.[39, 40]

Anxiety

Parents: The Generalized Anxiety Disorder Screener (GAD-7) is a valid and reliable sevenitem self-report instrument designed to identify probable cases of generalized anxiety disorder.[41, 42] In this study the GAD-7 is used to classify symptoms of anxiety in parents. On a four-point Likert scale from (0) not at all to (3) nearly every day subjects report how often they have been bothered by seven symptoms of the generalized anxiety disorder, derived from the DSM-IV diagnostic criteria A, B and C.[38, 42] By using cut-off values the subjects total GAD-7 score can be classified in mild, moderate and severe anxiety symptom levels.[41]

Fear of Progression

Parents: To measure fear of progression in parents of paediatric cancer patients, the adaption of the Fear of Progression Questionnaire for the parental perspective (FoP-Q-SF/PR) is used in this study.[43] The questionnaire contains nine items. Each of the items is scored on a five-point Likert scale from (1) never to (5) very often. A total score can be calculated [44] and a recommended cut-off value can be used for interpretation.[43] The FoP-Q-SF/PR has adequate psychometric properties.[43]

 Children: Coping in paediatric cancer patients and their siblings is measured by the KIDCOPE[45], which assesses ten different coping strategies: distraction, social withdrawal, wishful thinking, self-criticism, blaming others, problem solving, emotional regulation, cognitive restructuring, social support and resignation. There are two versions of the KIDCOPE: a 15-item version for children (7-12.9 years) and a 11-item version for adolescents (13-18.9 years).[45] In this study we use the version for adolescents. Children rate the frequency of the coping strategy use on a four-point Likert scale and the efficacy of each particular strategy on a five-point Likert scale.[45] The KIDCOPE has a sufficient reliability and validity.[45, 46]

Parents: Coping in parents is measured by the Coping Health Inventory for Parents (CHIP).[47] The CHIP is used to assess the efficacy of different coping strategies in parents.[47] The 45 items are covering three different coping patterns: family (maintaining family integration, cooperation and an optimistic definition of the situation), support (maintaining social support, self-esteem and psychological stability) and medical (understanding the medical situation through communication with other parents and consultation with the medical staff).[48] Ratings are made on a four-point Likert scale from (0) not helpful to (3) extremely helpful. If parents did not use a certain coping strategy, they can specify if they did not use it or if they could not use it.[47] A total score as well as subscale scores can be calculate. Higher scores indicate more helpful coping strategies. The reliability and validity of the CHIP have been proved.[48]

Family Functioning

Parents and children assess the global family functioning on the general functioning subscale of the Mc Master Family Assessment Device (FAD-GF).[49] The subscale is composed of 12 items with a four-point Likert scale from (1) strongly agree to (4) strongly disagree including

BMJ Open

aspects like acceptance in the family and problem solving behavior. Higher total scores indicate lower family functioning.[49] The FAD-GF has proved to be reliable and valid.[50]

Additional measures

In addition to the validated scales listed above, we use self-developed items to assess parental burden related to the cancer illness, rehabilitation goals and their attainment, patient satisfaction or participant satisfaction respectively, reintegration and health care use. The self-developed items have been evaluated in an unpublished feasibility study. Received treatments during the rehabilitation measure and recommendations for aftercare are extracted from the medical discharge records in study arm 2. An overview of instruments, assessments and measurement time points (study arm 1 and 2) is displayed in table 1.

Table 1. Overview of study measures in study arms 1 and 2
--

Measures	Instruments	baseline/ pre	4-6 months/ post	12 months
Data source: children (≥				
11 years)				
Quality of life	KINDL-R[30-33]	Х	Х	Х
Emotional and behavioral	Strengths and Difficulties Questionnaire	Х	Х	Х
symptoms (SDQ)[35, 36]	(SDQ)[35, 36]	Λ	Λ	Λ
Coping	KIDCOPE[45, 46]	X	Х	Х
Family functioning	Family Assessment Device (General	X	Х	Х
	Functioning scale; FAD-GF)[49, 50]	Λ	Λ	Λ
Rehabilitation goals ^a	Self-developed items	X		
Patient/participant	Self-developed items		Х	Х
satisfaction ^a			Λ	Λ
Data source: parent				
Socio-demographic data	Self-developed items	Х		
Medical data	Self-developed items (e.g. parental	Х		
	disease, parental health care use)			
Quality of life	Ulm Quality of Life Inventory for	Х	Х	Х
	Parents (ULQIE)[34]	Δ	Δ	Δ
Depression	Patient Health Questionnaire (PHQ-	Х	Х	х
	9)[37, 39, 40]	11	1	11

BMJ Open: first published as 10.1136/bmjopen-2016-014505 on 11 August 2017. Downloaded from http://bmjopen.bmj.com/ on June 11, 2025 at Agence Bibliographique de I Enseignement Superieur (ABES) . Protected by copyright, including for uses related to text and data mining, Al training, and similar technologies.

Anxiety	Generalized Anxiety Disorder Screener (GAD-7)[41, 42]	Х	Х	Х	
Fear of progression	FoP-Q-SF/PR[43]	Х	Х	Х	
Coping	Coping Health Inventory for Parents (CHIP)[47, 48]	Х	Х	Х	
Family functioning	Family Assessment Device (General Functioning scale; FAD-GF)[49, 50]	Х	Х	Х	
Parental burden related to the cancer illness	Self-developed items	Х	Х	Х	
Rehabilitation goals ^a	Self-developed items	Х			,
Participant satisfaction ^a	Self-developed items		Х	Х	
Reintegration	Self-developed items		Х	Х	_ (
About children (patient					
and max. two siblings)					
Socio-demographic data	Self-developed items	Х			
Medical data	Self-developed items (e.g. diagnosis,				0
	comorbidity, treatments received, use of	Х	Х	Х	
	health care services)				
Quality of life	KINDL-R[30-33]	Х	Х	Х	
Emotional and behavioral	Strengths and Difficulties Questionnaire	Х	Х	Х	
symptoms	(SDQ)[35, 36]				
Reintegration and health	Self-developed items		Х	Х	
care use					
Medical assessment					
Medical data (diagnosis, treatments etc.) ^b	Self-developed items	Х			
Functional impairments ^c	Self-developed items	Х	Х		
Rehabilitation goals ^c	Self-developed items	Х			
Goal attainment ^c	Self-developed items		Х		
Treatments received	Rehabilitation discharge report		Х		
during rehabilitation ^a			Λ		9
Recommendations for aftercare ^a	Rehabilitation discharge report		Х		
^a only in study arm 2					
be					

^b from study registries (study arm 1) or rehabilitation physician (study arm 2)

^c assessed by rehabilitation physician (study arm 2)

Study arm 3

The interviews will be conducted using an interview guideline developed on basis of theoretical background and knowledge from prior studies on similar topics. To test the

BMJ Open

comprehensibility of the questions a pilot interview will be conducted. The interview guideline will cover the following aspects:

- How did the process of reintegration in school (for children) and working life (for parents) proceed?
- What are the experiences regarding facilitating factors and barriers for reintegration?
- If using rehabilitation measure: which factors were helpful for reintegration? Which aspects were amiss?
- Which healthcare services did parents and children use after completion of treatment?

Data analyses

Quantitative analyses

The research questions on reintegration, use of rehabilitation measures and the effects of rehabilitation measures (research questions 1, 2 and 5) will be analysed based on data from the combined sample from study arms 1 and 2. Where applicable, the sample will be divided into users and non-users of rehabilitation measures.

The research questions on the rehabilitation process (research questions 3 and 4) are analysed based on data from study arm 2 only.

Baseline scores and follow-up scores are analysed using descriptive analyses and if applicable compared with reference values. Using univariate analyses (t-test, ANOVA) or comparable non-parametric tests, differences between subgroups (e.g. mothers and fathers, cancer patients and siblings, users and non-users of rehabilitation measures, leukaemia and brain tumour patients) will be explored. Correlations will be calculated to explore associations between outcome variables and to measure potential non-independence of data in families.

The longitudinal nature of this study allows multivariate analysis strategies such as regression analysis, multilevel modeling and repeated measure analysis of variance to investigate the role of other factors and to examine changes over time.

Qualitative analyses

Qualitative interviews (study arm 3) will be recorded and transcribed verbatim. Transcripts will be analysed using thematic analysis.[51, 52] Main themes discussed in the interviews will be extracted in a first step. These themes will be subcategorised and discussed. A coding guideline with exemplary codes will be developed and presents the basis for a final coding of the entire material. To verify reliability and validity of the process and the final categories two researchers will conduct parts of the coding independently and discuss their results.

Sample size and power

Sample size calculation indicates that a total sample size of 142 patients is sufficient to detect medium group differences (f=0.25) with a power of 95% at a significance level of p<.05. Considering two measurements medium effects with a power of 85% can be detected with a sample size of 110.

For study arm 1 (study registries) there is an expected patient number of about 224 per year (calculated based on previous annual statistics). Based on an estimated 50% response-rate and a drop-out rate of 30% during follow-up about 118 patients can be included within 18 months of recruitment. However, since the distribution of users and non-users of rehabilitation measures in study arm 1 is unknown and the study has an observational design with a focus on exploratory analyses, we aim to include as many patients as possible during the recruitment period.

For study arm 2 (rehabilitation measure) there is an expected patient number of about 117 per year (calculated based on previous annual statistics). Based on an estimated 50% initial response-rate and a drop-out rate of 30% in 24 months of recruitment about 82 patients can be included.

BMJ Open: first published as 10.1136/bmjopen-2016-014505 on 11 August 2017. Downloaded from http://bmjopen.bmj.com/ on June 11, 2025 at Agence Bibliographique de l Enseignement Superieur (ABES).

Protected by copyright, including for uses related to text and data mining, Al training, and similar technologies

ETHICS AND DISSEMINATION

The medical ethics committee of the Medical Chamber of Hamburg reviewed and approved the study protocol (date: May 20, 2016, number: PV5277). Written information are provided to children (\geq 11 years) and parents and they are asked to give their written informed consent prior to data collection. There are two different information and consent forms for children (11-13 years) and adolescents (14-17 years) with age-appropriate formulations. Parents additionally give their informed consent for their children (\geq 11 years). The project is a naturalistic, observational study. There is no additional study-specific intervention besides the rehabilitation measure as a part of routine care within the framework of this study. The results of this project may help to optimise healthcare services that support the families after the end of cancer treatment with the re-entry into daily life.

The project duration is 42 months. The study was initiated in March 2016. Within the first four months extensive preparatory work was carried out. The recruitment of participants in study arm 1 started in August 2016 and in study arm 2 in July 2016. Completion of data collection is planned to be in June 2019. Data entry, management and analysis as well as the publication of the findings in peer-reviewed journals and at conferences will take place continuously.

DISCUSSION

To the best of our knowledge, only few prospective, longitudinal studies have examined the situation of families with a child with cancer after the end of cancer treatment.[19, 26, 53, 54] So far, there is no study on processes of reintegration of all family members and no research on the role of rehabilitation measures in reintegration into daily life for affected families. The aim of this study is to investigate reintegration systematically and to explore factors associated with this process, especially focusing on rehabilitation measures. We aim to assess different trajectories of reintegration and to identify the role of rehabilitation measures for

BMJ Open: first published as 10.1136/bmjopen-2016-014505 on 11 August 2017. Downloaded from http://bmjopen.bmj.com/ on June 11, 2025 at Agence Bibliographique de l Enseignement Superieur (ABES) .

data mining, Al training, and similar technologies

Protected by copyright, including for uses related to text

childhood cancer survivors and their families. The assessment of several outcomes from both the child's and the parent's view allows for a comprehensive, multiperspective insight in factors influencing reintegration. This might help to further the understanding of the situation of childhood cancer survivors and their families and to identify specific support needs with regard to reintegration. Therefore, the findings of this study may contribute to optimise healthcare services for families affected with childhood cancer and to develop aftercare programmes and interventions to facilitate the re-entry into 'normal' life of childhood cancer survivors and their families.

DECLARATIONS

Acknowledgements

This study is supported by the 'North Rhine-Westphalia Association for the Fight Against Cancer, Germany' (Arbeitsgemeinschaft für Krebsbekämpfung im Lande Nordrhein-Westfalen, ARGE). The authors acknowledge the teams from the cooperating study registries and the Rehabilitation Clinic Bad Oexen:

- International HIT-MED Registry (I-HIT-MED; University Medical Center Hamburg-Eppendorf; contact person: Prof. Dr. Stefan Rutkowski)
- SIOP-LGG 2004 study (SIOP-LGG; Medical Center Augsburg; contact person: Dr. Astrid K. Gnekow)
- *CoALL-study registry* (CoALL; University Medical Center Hamburg-Eppendorf; contact persons: Prof. Dr. Martin Horstmann, PD Dr. Gabriele Escherich)
- Rehabilitation Clinic Bad Oexen (contact persons: Konstantin Krauth, Dr. Thomas Schulte).

Competing interests

The authors declare that they have no financial and non-financial competing interests.

Funding

The study is funded after peer review by the 'North Rhine-Westphalia Association for the Fight Against Cancer, Germany' (Arbeitsgemeinschaft für Krebsbekämpfung im Lande Nordrhein-Westfalen, ARGE). The ARGE is not involved in the study design, the collection, analysis and interpretation of data and in writing the manuscript.

Authors' contributions

CB is the principal investigator of the study. CB and LI developed the study concept and the design. LI and MLP developed the study materials and acquire the data. MLP and LI will analyse and interpret the data. MLP and LI wrote the first draft of the study protocol. CB revised the first draft critically for important intellectual content. MLP, LI and CB have revised the subsequent drafts critically and approved the final manuscript to be published. MLP, LI and CB agree to be accountable for all aspects of the work.

Data sharing statement

As this manuscript describes a study protocol, we cannot share any data yet.

Abbrevations

ARGE: 'North Rhine-Westphalia Association for the Fight Against Cancer, Germany'

(Arbeitsgemeinschaft für Krebsbekämpfung im Lande Nordrhein-Westfalen)

- CHIP: Coping Health Inventory for Parents
- CoALL: CoALL-study registry
- FAD-GF: Family Assessment Device (General Functioning scale)
- GAD-7: Generalized Anxiety Disorder Screener
- I-HIT-MED: International HIT-MED Registry

Protected by copyright, including for uses related to text and data mining, Al training, and similar technologies

BMJ Open: first published as 10.1136/bmjopen-2016-014505 on 11 August 2017. Downloaded from http://bmjopen.bmj.com/ on June 11, 2025 at Agence Bibliographique de l Enseignement Superieur (ABES) .

- PHQ-9: Patient Health Questionnaire
- SDQ: Strengths and Difficulties Questionnaire
- SIOP-LGG: SIOP-LGG 2004 study
- ULQIE: Ulm Quality of Life Inventory for Parents

REFERENCES

 Engelen V, Koopman HM, Detmar SB, et al. Health-related quality of life after completion of successful treatment for childhood cancer. *Pediatr Blood Cancer* 2011;56(4):646-53 doi: 10.1002/pbc.22795 [Published Online First: 22 December 2010].

2 Reinfjell T, Lofstad GE, Nordahl HM, et al. Children in remission from acute lymphoblastic leukaemia: mental health, psychosocial adjustment and parental functioning. *Eur J Cancer Care* 2009;18(4):364-70 doi: 10.1111/j.1365-2354.2008.00954.x [Published Online First: 31 March 2009].

3 Inhestern L, Beierlein V, Krauth KA, et al. Belastungen bei Eltern krebskranker Kinder in der familienorientierten Rehabilitation [Burden of parents of pediatric cancer patients in pediatric-oncological rehabilitation]. *Prax Kinderpsychol Kinderpsychiatr* 2017;66(3):179-93 doi: 10.13109/prkk.2017.66.3.179.

4 Barrera M, Atenafu E. Cognitive, educational, psychosocial adjustment and quality of life of children who survive hematopoietic SCT and their siblings. *Bone Marrow Transplant* 2008;42(1):15-21 doi: 10.1038/bmt.2008.84 [Published Online First: 31 March 2008].

5 Wenninger K, Helmes A, Bengel J, et al. Coping in long-term survivors of childhood cancer: relations to psychological distress. *Psychooncology* 2013;22(4):854-61 doi: 10.1002/pon.3073 [Published Online First: 28 March 2012].

BMJ Open

6 Schrag NM, McKeown RE, Jackson KL, et al. Stress-related mental disorders in childhood cancer survivors. *Pediatr Blood Cancer* 2008;50(1):98-103 doi: 10.1002/pbc.21285 [Published Online First: 3 July 2007].

7 Long KA, Marsland AL. Family adjustment to childhood cancer: A systematic review. *Clin Child Fam Psychol Rev* 2011;14(1):57-88 doi: 10.1007/s10567-010-0082-z [Published Online First: 4 March 2011].

8 Pai ALH, Greenley RN, Lewandowski A, et al. A meta-analytic review of the influence of pediatric cancer on parent and family functioning. *J Fam Psychol* 2007;21(3):407-15 doi: 10.1037/0893-3200.21.3.407.

9 McCaffrey CN. Major stressors and their effects on the well-being of children with cancer. *J Pediatr Nurs* 2006;21(1):59-66 doi: 10.1016/j.pedn.2005.07.003 [Published Online First: 20 January 2006].

10 Kazak AE, Alderfer M, Rourke MT, et al. Posttraumatic stress disorder (PTSD) and posttraumatic stress symptoms (PTSS) in families of adolescent childhood cancer survivors. *J Pediatr Psychol* 2004;29(3):211-19 doi: 10.1093/jpepsy/jsh022.

11 Litzelman K, Catrine K, Gangnon R, et al. Quality of life among parents of children with cancer or brain tumors: the impact of child characteristics and parental psychosocial factors. *Qual Life Res* 2011;20(8):1261-69 doi: 10.1007/s11136-011-9854-2 [Published Online First: 02 February 2011].

12 Kerr LM, Harrison MB, Medves J, et al. Understanding the supportive care needs of parents of children with cancer: an approach to local needs assessment. *J Pediatr Oncol Nurs* 2007;24(5):279-93 doi: 10.1177/1043454207304907.

13 Rodriguez EM, Dunn MJ, Zuckerman T, et al. Cancer-related sources of stress for children with cancer and their parents. *J Pediatr Psychol* 2012;37(2):185-97 doi: 10.1093/jpepsy/jsr054 [Published Online First: 13 August 2011].

14 Alderfer MA, Long KA, Lown EA, et al. Psychosocial adjustment of siblings of children with cancer: a systematic review. *Psychooncology* 2010;19(8):789-805 doi: 10.1002/pon.1638 [Published Online First: 27 October 2009].

15 Houtzager BA, Grootenhuis MA, Last BF. Adjustment of siblings to childhood cancer: a literature review. *Support Care Cancer* 1999;7(5):302-20 doi: 10.1007/s005200050268.

16 Kaatsch P, Grabow D, Spix C. German Childhood Cancer Registry - Annual Report 2016 (1980-2015): Institute of Medical Biostatistics, Epidemiology and Informatics (IMBEI) at the University Medical Center of the Johannes Gutenberg University Mainz 2016.

17 McKenzie SE, Curle C. 'The end of treatment is not the end': parents' experiences of their child's transition from treatment for childhood cancer. *Psychooncology* 2012;21(6):647-54 doi: 10.1002/pon.1953 [Published Online First: 10 March 2011].

18 Labay LE, Mayans S, Harris MB. Integrating the child into home and community following the completion of cancer treatment. *J Pediatr Oncol Nurs* 2004;21(3):165-69 doi: 10.1177/1043454204264396.

19 Hovén E, von Essen L, Norberg AL. A longitudinal assessment of work situation, sick leave, and household income of mothers and fathers of children with cancer in Sweden. *Acta Oncol* 2013;52(6):1076-85 doi: 10.3109/0284186X.2012.760846 [Published Online First: 23 Jan 2013].

20 Wikman A, Hovén E, Cernvall M, et al. Parents of children diagnosed with cancer: Work situation and sick leave, a five-year post end-of-treatment or a child's death follow-up study. *Acta Oncol* 2016;55(9-10):1152-57 doi: 10.3109/0284186X.2016.1167956 [Published Online First: 9 May 2016].

21 Ach E, Gerhardt CA, Barrera M, et al. Family factors associated with academic achievement deficits in pediatric brain tumor survivors. *Psychooncology* 2013;22(8):1731-37 doi: 10.1002/pon.3202 [Published Online First: 12 October 2012].

BMJ Open

22 Arbeitsgemeinschaft Familienorientierte Rehabilitation (AGFOR). Positionspapier zur familienorientierten Rehabilitation bei krebskranken Kindern. 2001. https://www.kinderkrebsinfo.de/fachinformationen/psapoh/rehabilitation/index_ger.html
[accessed April 2017].

23 Schröder HM, Lilienthal S, Schreiber-Gollwitzer BM, et al. Psychosoziale Versorgung in der Pädiatrischen Onkologie und Hämatologie. 2013. http://www.awmf.org/leitlinien/detail/ll/025-002.html [accessed April 2017].

24 Besier T, Holling H, Schlack R, et al. Impact of a family-oriented rehabilitation programme on behavioural and emotional problems in healthy siblings of chronically ill children. *Child Care Health Dev* 2010;36(5):686-95 doi: 10.1111/j.1365-2214.2010.01085.x [Published Online First: 25 March 2010].

25 Häberle H, Schwarz R, Mathes L. Familienorientierte Betreuung bei krebskranken Kindern und Jugendlichen [Family orientated interventions of children and adolescents with cancer disease]. *Prax Kinderpsychol Kinderpsychiatr* 1997;46(6):405-19.

26 West CA, Besier T, Borth-Bruhns T, et al. Effectiveness of a family-oriented rehabilitation program on the quality of life of parents of chronically ill children. *Klin Padiatr* 2009;221(4):241-46 doi: 10.1055/s-0029-1216364 [Published Online First: 23 July 2009].

27 van Buiren M, Häberle H, Mathes L, et al. Rehabilitation von Familien krebskranker Kinder und Jugendlicher – Psychosozialer Langzeitverlauf [Rehabilitation of families of childhood cancer patients – long-term psychosocial follow-up]. *Klin Padiatr* 1998;210(4):304-09 doi: 10.1055/s-2008-1043897.

28 Goldbeck L, Holling I, Schlack R, et al. The impact of an inpatient family-oriented rehabilitation program on parent-reported psychological symptoms of chronically ill children. *Klin Padiatr* 2011;223(2):79-84 doi: 10.1055/s-0030-1262831 [Published Online First: 9 September 2010].

 BMJ Open: first published as 10.1136/bmjopen-2016-014505 on 11 August 2017. Downloaded from http://bmjopen.bmj.com/ on June 11, 2025 at Agence Bibliographique de l Enseignement Superieur (ABES)

29 Inhestern L, Beierlein V, Krauth KA, et al. Belastungen und Reha-Ziele von Familien in der pädiatrisch-onkologischen Rehabilitation [Burden and rehabilitation goals of families in pediatric-oncological rehabilitation]. *Prax Kinderpsychol Kinderpsychiatr* 2017;66(3):194-208 doi: 10.13109/prkk.2017.66.3.194.

30 Ravens-Sieberer U, Bullinger M. Der Kindl-R Fragebogen zur Erfassung der gesundheitsbezogenen Lebensqualität bei Kindern und Jugendlichen – Revidierte Form. In: Schumacher J, Klaiberg A, Brähler E, eds. Diagnostische Verfahren zu Lebensqualität und Wohlbefinden. 1st ed. Göttingen: Hogrefe 2003:184-88.

31 Ravens-Sieberer U, Bullinger M. KINDL-R. Questionnaire for measuring health-related quality of life in children and adolescents. Revised version. Manual. 2000. https://www.kindl.org/english/manual/ [accessed March 2017].

32 Ellert U, Ravens-Sieberer U, Erhart M, et al. Determinants of agreement between selfreported and parent-assessed quality of life for children in Germany – results of the German Health Interview and Examination Survey for Children and Adolescents (KiGGS). *Health Qual Life Outcomes* 2011;9:102 doi: 10.1186/1477-7525-9-102.

33 Erhart M, Ellert U, Kurth B-M, et al. Measuring adolescents' HRQoL via self reports and parent proxy reports: An evaluation of the psychometric properties of both versions of the KINDL-R instrument. *Health Qual Life Outcomes* 2009;7(1):77 doi: 10.1186/1477-7525-7-77 [Published Online First: 26 August 2009].

34 Goldbeck L, Storck M. Das Ulmer Lebensqualitäts-Inventar für Eltern chronisch kranker Kinder (ULQIE) [ULQIE: a quality-of-life inventory for parents of chronically ill children]. *Z Klin Psychol Psychother* 2002;31(1):31-39 doi: 10.1026/0084-5345.31.1.31 [Published Online First: 1 Januar 2002].

35 Klasen H, Woerner W, Rothenberger A, et al. Die deutsche Fassung des Strengths and Difficulties Questionnaire (SDQ-Deu) – Übersicht und Bewertung erster Validierungs- und Normierungsbefunde [German version of the Strength and Difficulties Questionnaire (SDQ-

 German) – overview and evaluation of initial validation and normative results]. *Prax Kinderpsychol Kinderpsychiatr* 2003;52(7):491-502.

36 Woerner W, Becker A, Friedrich C, et al. Normierung und Evaluation der deutschen Elternversion des Strengths and Difficulties Questionnaire (SDQ): Ergebnisse einer repräsentativen Felderhebung [Normative data and evaluation of the German parent-rated Strengths and Difficulties Questionnaire (SDQ): results of a representative field study]. *Z Kinder Jugendpsychiatr Psychother* 2002;30(2):105-12 doi: 10.1024//1422-4917.30.2.105.

37 Löwe B, Kroenke K, Herzog W, et al. Measuring depression outcome with a brief selfreport instrument: sensitivity to change of the Patient Health Questionnaire (PHQ-9). *J Affect Disord* 2004;81(1):61-66 doi: 10.1016/S0165-0327(03)00198-8 [Published Online First: 26 September 2003].

38 American Psychiatric Association. Diagnostic and Statistical Manual of Mental Disorders: DSM-IV-TR. 4th ed. Washington, DC: American Psychiatric Association 2000.

39 Kroenke K, Spitzer RL, Williams JB. The PHQ-9: validity of a brief depression severity measure. *J Gen Intern Med* 2001;16(9):606-13 doi: 10.1046/j.1525-1497.2001.016009606.x.

40 Martin A, Rief W, Klaiberg A, et al. Validity of the Brief Patient Health Questionnaire Mood Scale (PHQ-9) in the general population. *Gen Hosp Psychiatry* 2006;28(1):71-77 doi: 10.1016/j.genhosppsych.2005.07.003 [Published Online First: 27 December 2005].

41 Spitzer RL, Kroenke K, Williams JB, et al. A brief measure for assessing generalized anxiety disorder: the GAD-7. *Arch Intern Med* 2006;166(10):1092-97 doi: 10.1001/archinte.166.10.1092.

42 Löwe B, Decker O, Müller S, et al. Validation and standardization of the Generalized Anxiety Disorder Screener (GAD-7) in the general population. *Med Care* 2008;46(3):266-74 doi: 10.1097/MLR.0b013e318160d093.

43 Schepper F, Abel K, Herschbach P, et al. Progredienzangst bei Eltern krebskranker Kinder: Adaptation eines Fragebogens und Korrelate [Fear of progression in parents of children with

 cancer: adaptation of the Fear of Progression Questionnaire and correlates]. *Klin Padiatr* 2015;227(3):151-56 doi: 10.1055/s-0035-1545352 [Published Online First: 26 March 2015]. 44 Mehnert A, Herschbach P, Berg P, et al. Progredienzangst bei Brustkrebspatientinnen – Validierung der Kurzform des Progredienzangstfragebogens PA-F-KF [Fear of progression in breast cancer patients – validation of the short form of the Fear of Progression Questionnaire (FoP-Q-SF)]. *Z Psychosom Med Psychother* 2006;52(3):274-88 doi: 10.13109/zptm.2006.52.3.274.

45 Rathner G, Zangerle M. Copingstrategien bei Kindern und Jugendlichen mit Diabetes mellitus: Die deutschsprachige Version des KIDCOPE [Coping strategies of children and adolescents with diabetes mellitus: the German language version of KIDCOPE]. *Z Klin Psychol Psychiatr Psychother* 1996;44(1):49-74.

46 Spirito A, Stark LJ, Williams C. Development of a brief coping checklist for use with pediatric populations. *J Pediatr Psychol* 1988;13(4):555-74 doi: 10.1093/jpepsy/13.4.555.

47 McCubbin HI, McCubbin MA, Cauble AE, et al. Fragebogen zur elterlichen krankheitsbewältigung: Coping Health Inventory for Parents (CHIP) – Deutsche Version [Coping Health Inventory for Parents (CHIP) – German version]. *Kindh Entwickl* 2001;10(1):28-35 doi: 10.1026//0942-5403.10.1.28 [Published Online First: 1 September 2006].

48 McCubbin HI, McCubbin MA, Patterson JM, et al. CHIP. Coping Health Inventory for Parents: an assessment of parental coping patterns in the care of the chronically ill child. *J Marriage Fam* 1983;45(2):359-70 doi: 10.2307/351514.

49 Epstein NB, Baldwin LM, Bishop DS. The McMaster Family Assessment Device. J Marital Fam Ther 1983;9(2):171-80 doi: 10.1111/j.1752-0606.1983.tb01497.x.

50 Kabacoff RI, Miller IW, Bishop DS, et al. A psychometric study of the McMaster Family Assessment Device in psychiatric, medical, and nonclinical samples. *J Fam Psychol* 1990;3(4):431-39 doi: 10.1037/0893-3200.3.4.431.

51 Mayring P. Qualitative Inhaltsanalyse: Grundlagen und Techniken [Qualitative content analysis: basics and techniques]. 10th ed. Weinheim Basel: Beltz Verlag 2008.

52 Braun V, Clarke V. Using thematic analysis in psychology. *Qual Res Psychol* 2006;3(2):77-101 doi: 10.1191/1478088706qp063oa [Published Online First: 21 July 2008].


53 Jörngården A, Mattsson E, von Essen L. Health-related quality of life, anxiety and depression among adolescents and young adults with cancer: A prospective longitudinal study. *Eur J Cancer* 2007;43(13):1952-58 doi: 10.1016/j.ejca.2007.05.031 [Published Online First: 12 July 2007].


54 Sawyer M, Antoniou G, Toogood I, et al. Childhood cancer: A 4-year prospective study of the psychological adjustment of children and parents. *J Pediatr Hematol Oncol* 2000;22(3):214-20.

FIGURES

Figure 1. Study recruitment and procedure in study arms 1 and 2......8

BMJ Open: first published as 10.1136/bmjopen-2016-014505 on 11 August 2017. Downloaded from http://bmjopen.bmj.com/ on June 11, 2025 at Agence Bibliographique de I Enseignement Superieur (ABES) . Protected by copyright, including for uses related to text and data mining, Al training, and similar technologies.








Figure 1. Study recruitment and procedure in study arms 1 and 2 $% \left(1-\frac{1}{2}\right) =0$

190x275mm (300 x 300 DPI)